Regulatory Impact Statement: Reform of industrial allocation policy in the NZ ETS to address current over-allocation

Coversheet

| Purpose of Document | | | | |
|----------------------|--|--|--|--|
| Decision sought: | Cabinet approval for changes to settings for industrial allocation in the New Zealand Emissions Trading Scheme to address existing over-allocation, and improving the implementation of industrial allocation. | | | |
| Advising agencies: | Ministry for the Environment | | | |
| Proposing Ministers: | Hon James Shaw, Minister of Climate Change | | | |
| Date finalised: | 15 June 2022 | | | |

Problem Definition

Some emissions-intensive, trade exposed (EITE) industries are receiving industrial allocation at levels greater than intended to address the risk of losing economic activity overseas, for no environmental benefit, because of emission pricing (this is known as emissions leakage).

This undermines the effectiveness of the New Zealand Emissions Trading Scheme (NZ ETS) and creates ongoing and substantial fiscal costs to the Crown.

There are also several technical changes available to improve industrial allocation policy.

Executive Summary

The purpose of industrial allocation is to mitigate the risk of emissions leakage by supporting firms in eligible activities to meet some of their emissions costs. Emissions leakage (also known as carbon leakage) is the risk of unbalanced climate policy between jurisdictions (such as emissions pricing) moving economic activity (and associated emissions) overseas to reduce domestic compliance costs. This has both environmental and economic implications.

Settings determining levels of industrial allocation have not been updated in over a decade, and are no longer reflective of the level of emissions from carrying out some activities. Since 2010, most industries are assumed to have made improvements in energy and emissions intensity, including the closure of less efficient plants and some investments in fuel switching. Additionally, a data collection exercise in 2020 highlighted that this is the case for the subset of eligible activities sampled. The level of support provided to some industries is now higher than intended or necessary to prevent emissions leakage (this is known as over-allocation).

Allocative baselines are the amount of emissions attributed to a unit of product of an eligible activity. These are used to determine the level of emissions costs faced in carrying out an eligible industrial activity, and contribute to the calculation of industrial allocation received by a firm for their year's production.

Allocative baselines were set in regulations in 2010 and based on activity data from the financial years 2006/07, 2007/08 and 2008/09. The baselines were calculated at the national level as industry averages.¹

We recommend updating these allocative baselines to reflect recent activity. This will remove existing over-allocation.

Additionally, the eligibility of activities to receive industrial allocation, and the level at which their emissions costs are offset by allocation, has not been updated since 2010. This may be causing some activities to be receiving allocation at a level that is not reflective of its risk of emissions leakage. The thresholds currently set for assessing eligibility need to be updated as they were set in reference to a carbon price of \$25. It is difficult to assess what impacts this will have on allocation levels, however it will act to ensure that the level of assistance provided via industrial allocation is more reflective of current emissions leakage risk.

Consideration of actions beyond an immediate update to allocative baselines is in the context of existing phase-out of industrial allocation, including the ability for activity specific phase-out rates to be introduced.² This is intended to address any future risk of overallocation.

In addition to updates to allocative baselines and eligibility assessments to reflect recent activity, this Regulatory Impact Statement (RIS) includes a number of related changes and technical adjustments to improve the operation of industrial allocation.

The key recommendations contained in this RIS are listed below:

Updates to industrial allocation calculations

- Update allocative baselines as soon as possible to reflect recent activity (one-off).
- Introduce the power for the Minister to undertake activity-specific updates to allocative baselines in future, but no sooner than five years after this most recently occurred.

Updates to IA eligibility decisions and settings

Reassess eligibility of currently eligible activities against existing thresholds recalibrated for carbon price.

New base years

- Use data from 2016/17, 2017/18, 2018/19, 2019/20, 2020/21 as base years for updating allocative baselines and reassessing eligibility.
- Provide firms the option to exclude data from either the 2019/20 or 2020/21 financial years to address any COVID-19 impacts on an activity.

¹ Some activities are only carried out by a single firm.

² Phase-out provisions are legislated under section 81 and 83 of the Climate Change Response Act 2002 (CCRA).

Technical updates to IA policy

- Simplify updates to allocative baselines.
- Introduce a new method for assessing whether new activities are eligible to receive industrial allocation.
- Retain existing reporting of data by applicants for industrial allocation and clarify that data submitted in industrial allocation applications will be shared with the Ministry for the Environment and the Climate Change Commission.

Amendments to the Climate Change Response Act will be required to implement these recommendations. These amendments are planned for inclusion in a 2022 Climate Change Response (Emissions Trading Scheme and Other Amendments) Amendment Bill.

These recommendations are expected to remove existing over-allocation, and address the risk of over-allocation occurring in future. Additionally, recommendations will simplify the administration of industrial allocation.

Consultation on these topics occurred between July and September 2021. Submitters were broadly supportive of the recommendations made in this RIS.

Limitations and Constraints on Analysis

We are confident in the analysis in this RIS.

The data for current levels of allocation and number of participants are complete. We have carried out a data collection exercise for a subset of activities eligible to receive industrial allocation, and are confident these settings are out-of-date.

For other activities, we have made conservative assumptions on changes in emissions intensity, however we are not confident in the accuracy of these assumptions. This does not affect the recommended decisions, however it does introduce uncertainty into our estimates of the likely overall reduction in allocation resulting from our recommendations, and resulting costs and benefits to the Crown and to industries.

Although we are confident about the impact of changes on activities as a whole, we are unable to predict the impact at the firm level for the subset of activities carried out by a relatively large number of participants. This limits our ability to consider regional impacts at a granular level.

We will not know the eligibility thresholds to be used in reassessing eligibility for industrial allocation until the time that data collection occurs. This is due to these thresholds needing to reflect recent price of carbon, which will not be known in advance. As a result, it is difficult to predict the impact of reassessing eligibility for the subset of activities which are likely to be close to eligibility thresholds.

Responsible Manager

Kate Whitwell

Acting Manager

ETS Policy

Ministry for the Environment



15 June 2022

| Quality Assurance | |
|-----------------------------|---|
| Reviewing Agency: | Ministry for the Environment |
| Panel Assessment & Comment: | The Ministry for the Environment's Regulatory Impact Analysis Panel has reviewed this Regulatory Impact Statement and considers it partially meets the quality assurance criteria for Regulatory Impact Assessments. |
| | The Regulatory Impact Statement makes a good case for change. The underlying analysis is robust, complete, and shows adequate consultation with affected parties. However, the analysis section does not communicate in a way that is easily understandable by decision makers or the public and could be shortened and simplified. |

Section 1: Diagnosing the policy problem

What is the context behind the policy problem and how is the status quo expected to develop?

Problem summary

- Industrial allocation (IA) is the provision of free emissions units (New Zealand Units or 1. NZUs) to industries considered emissions-intensive and trade-exposed (EITE).
- 2. IA reduces the cost impact of the NZ ETS for EITE industry with the purpose of reducing competitive disadvantage with offshore firms subject to weaker climate policy. International differences in climate policy risks driving EITE firms, production and the associated emissions overseas, which could increase global emissions. This risk is known as 'emissions leakage'.
- 3. Settings determining levels of IA have not been updated in over a decade, and are no longer reflective of the level of emissions from carrying out some activities. Since 2010, most industries are assumed to have made improvements in energy and emissions intensity, including the closure of less efficient plants and some investments in fuel switching.
- Data gathered by sampling four eligible activities showed they are being over-allocated. 4.
- 5. As a result, the level of support provided to some industries is now higher than intended or necessary to prevent emissions leakage (over-allocation). Some EITE firms are receiving assistance for over 100 per cent of their actual emissions costs.
- An intent of the NZ ETS is to support meeting emissions targets by pricing emissions. 6. As over-allocation reduces the impact of the NZ ETS price signal, it limits the ability of the NZ ETS to contribute to meeting these targets via emissions reductions for these over-allocated industries. Over-allocation also results in increased fiscal costs to the Crown.

Emissions pricing is key to meeting emissions budgets and climate change targets

- 7. New Zealand has adopted ambitious domestic and international emissions reduction targets.
- 8. The New Zealand Emissions Trading Scheme (NZ ETS) is New Zealand's main emissions pricing tool. It prices emissions from all sectors of the economy, apart from agriculture.3
- The NZ ETS creates a trading market for New Zealand Units (NZUs), where each NZU represents one tonne of emissions. Participants are required to surrender one NZU for each tonne of emissions they produce.
- An overall limit or 'cap' on the supply of units into the NZ ETS, excluding units transferred for removal activities, was recently introduced in the NZ ETS. This limits the level of net emissions participants can produce. The overall limit will tighten in line with domestic emissions budgets, reducing the supply of NZUs available to participants to meet their surrender obligations (other than those transferred for removal activities).
- The NZ ETS is designed to limit net emissions in line with New Zealand's emissions budgets and climate change targets.

³ A relatively small proportion of non-agricultural emissions are not captured by NZ ETS pricing.

Emissions pricing, emissions leakage and industrial allocation

- The purpose of IA is to mitigate the risk of emissions leakage by supporting firms in eligible activities to meet some of their emissions costs. Emissions leakage (also known as carbon leakage) is the risk of losing economic activity overseas, for no environmental benefit, because of emission pricing⁴. This occurs if emissions pricing drives firms in EITE industries to reduce or cease production in New Zealand, sending production and the associated emissions overseas. Consequently, New Zealand loses economic activity, but achieves no environmental benefit if global emissions will stay the same or increase.
- 13. If domestic emissions were exported, leakage could undermine New Zealand's commitment to reduce global emissions.
- 14. We assess there is an ongoing and material risk of emissions leakage in New Zealand. Many of New Zealand's major trading partners do not have emissions pricing comparable to the NZ ETS. Furthermore, those countries with emissions pricing still provide substantial levels of support to industry.
- 15. A 2018 report⁵ on competitiveness and emissions leakage found that some industries are vulnerable to leakage if there is a high emission price and competing jurisdictions do not have similar climate policies.
- The 2020 RIS⁶ prepared for the phase-out of IA found that a rapid reduction in allocations could result in a credible threat to the competitiveness of some eligible activities because the net cost would be high enough to offset the profit margins of firms carrying out the activity.
- 17. A 2020 report⁷ found that without IA, the production of burnt lime, cement, and cartonboard in New Zealand are at risk of leakage at current NZU prices. Table 1 shows estimates of the price at which an activity's total emissions costs is greater than current estimated profits for the activities. The analysis assumes that firms face 100 per cent of their emissions costs.

Table 1: Estimated carbon prices at which four activities are at risk of emissions leakage without industrial allocation

| Criterion | Activities subject to data collection | | | |
|---|---------------------------------------|-------------|--------|--------|
| | s 9(2)(b) | | | |
| Carbon prices at which EBIT falls to zero: activity expected to wind down | \$265 – \$595 | \$30 – \$80 | \$35/t | \$20/t |
| Carbon prices at which EBITDA falls to zero: activity expected to stop | \$430 – \$760 | \$130/t | \$50/t | \$30/t |

Emissions leakage could also result in economic regrets for New Zealand from losing business activity that may not return, even as emissions pricing becomes more widespread.

⁴ This could also be driven by climate policies other than emissions pricing. IA addresses the emissions leakage risk associated with pricing.

⁵ Countervailing forces: Climate targets and implications for competitiveness, leakage and innovation | Ministry for the Environment

⁶ Regulatory Impact Statement - A phase-down of industrial allocation 12155970.pdf (sharepoint.com)

⁷ Potential for emissions leakage from selected industries in the ets.pdf (environment.govt.nz)

- IA does not prevent production moving offshore in response to other costs and market 19. conditions affecting business decisions. Other input costs, such as fuel and electricity, are far more material costs than those imposed by the NZ ETS, and more likely to drive business decisions. For example, some firms have recently cited high electricity prices as threatening their financial viability in New Zealand.
- 20. IA is not intended to ensure the competitiveness of domestic industries in response to a constellation of costs and market conditions, or to protect regional economies and employment. IA is meant to minimise emissions leakage risk caused by the NZ ETS. It is not intended to support other economic objectives.
- 21. Consultation feedback suggested that IA supports wider economic objectives such as a circular economy, food security, and supply chain resilience. This is an indirect consequence and benefit to New Zealand of minimising the risk of emissions leakage, rather than the purpose of IA.

Scale of industrial allocation

Currently, firms in 26 industrial activities are eligible for IA. Allocation amounts are published by the Environmental Protection Authority (EPA) on an annual basis⁸. 70 firms carrying out one or more of these activities received an allocation for their 2020 production (Table 2). Current eligible activities are prescribed in the Climate Change (Eligible Industrial Activities) Regulations 2010.

Table 2: Eligible industrial activities

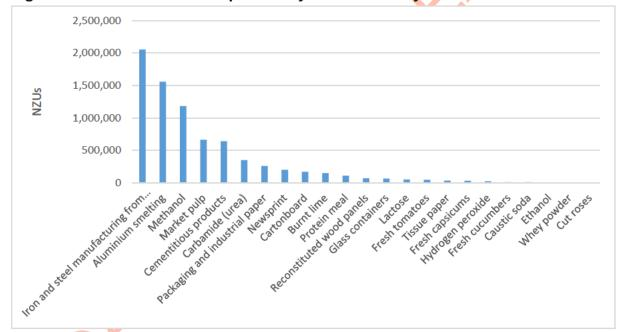
| Eligible activity | Number of firms receiving allocation for the activity in 2020 | Eligible activity | Number of firms receiving allocation for the activity in 2020 |
|---|---|-------------------|---|
| Aluminium smelting | 1 | Burnt lime | 2 |
| Carbamide (urea) | 1 | Cartonboard | 1 |
| Carbon steel | 0 | Caustic soda | 1 |
| Cementitious products | 1 | Clay bricks | 0 |
| Cut roses | 5 | Ethanol | 1 |
| Fresh capsicums | 8 | Fresh cucumbers | 9 |
| Fresh tomatoes | 15 | Glass containers | 1 |
| Gelatine | 0 | Hydrogen peroxide | 1 |
| Iron and steel manufacturing from iron sand | 2 | Lactose | 1 |
| Market pulp | 3 | Methanol | 1 |

⁸ https://www.epa.govt.nz/industry-areas/emissions-trading-scheme/industrial-allocations/decisions/

| Newsprint | 1 | Packaging and industrial paper | 1 |
|--------------|----|--------------------------------|---|
| Protein meal | 15 | Reconstituted wood panels | 5 |
| Tissue paper | 1 | Whey powder | 1 |

23. Over 7.7 million NZUs were allocated under the IA policy for 2020 activity, with an approximate market value of \$578million⁹ at an NZU price of \$75¹⁰. Three activities receive 62 per cent of all allocations, while the largest ten activities receive 94 per cent. Figure 1 shows the breakdown of allocations per eligible activity.

Figure 1: Industrial allocations per activity for 2020 activity



- IA is based on production, emissions intensity, and level of assistance. This links the allocation of NZUs to:
 - a. a firm's annual level of production (output basis),
 - b. fixed allocative baselines that reflect an activity's emissions intensity per unit of output (intensity basis), and
 - c. level of assistance which determines the extent to which emissions costs are met by IA and is determined by the outcome of an eligibility test based on emissions per million dollars of revenue.

⁹ All dollar figures are New Zealand dollars unless specified otherwise.

¹⁰ NZ ETS secondary market price in March 2022 was \$75

Eligibility for industrial allocation

There are two tests in the Act that determine which industrial activities are eligible for 25. IA: trade exposure and emissions intensity measured in the form of emissions per million dollars of revenue. An activity must be trade exposed and emissions intensive to be eligible.

Trade exposure test

26. Trade exposure tests whether products from an activity are exposed to international trade. The Act defines trade exposure broadly. An activity is considered trade-exposed, unless there is no international trade of the activity output across oceans, or it is not economically viable to import or export it. Table 2 above lists activities eligible for industrial activity, all of which have met the trade exposure test.

Emissions intensity test

- The emissions intensity test is based on the emissions generated from an activity relative to the revenue generated from the sale of the activity's output and is used as a proxy for the impact of an emissions price on an activity's profitability. The greater the emissions, and therefore emissions cost, relative to the revenue generated by an activity's output, the more a change in the emissions price affects the profitability of the firm carrying out the activity.
- 28. The emissions intensity test does not test whether emissions costs are faced by the activity. The level of emissions costs faced is calculated from the allocative baseline which is described further below. The outcome of the emissions intensity test determines the extent to which these emissions costs are compensated for by IA.
- The emissions intensity test includes two thresholds that activities must meet to be 29. eligible for an allocation (i.e. be considered emissions intensive), classifying activities as:
 - a. not emissions-intensive if emissions are less than 800 t CO₂-e /\$1 million revenue:
 - b. moderately emissions-intensive if emissions are greater than or equal to 800 t CO₂-e /\$1 million revenue, but less than 1600 t CO₂-e/\$1 million revenue; or
 - highly emissions-intensive if it is equal to or greater than 1600 t CO₂-e/\$1 million revenue.
- If the trade exposure criterion is met, the two thresholds determine a:
 - a. moderately intensive activity as being eligible to receive 59 per cent of their emissions costs for 2021:
 - b. highly intensive activity as being eligible to receive 89 per cent. 11
- Table 3 shows the possible eligibility categories based on emissions intensity and trade exposure tests.

¹¹ These levels of assistance are being reduced via the phase-out of IA, with rates and criteria for varying these rates set in legislation. This is described further below.

Table 3: Industrial allocation eligibility – criteria combinations

| | Not trade- exposed | Trade-exposed |
|--|-----------------------|--|
| Emissions intensity < 800 t CO ₂ -e/\$1 million revenue | Ineligible | Ineligible |
| Emissions intensity >= 800 but < 1600 t CO ₂ -e/ \$1 million revenue | Ineligible | Moderately intensive and eligible to receive 60% of emissions costs (the phase-out cut this to 59% for production in 2021) |
| Emissions intensity >= 1600 t CO ₂ -e/\$1 million revenue | Ineligible | Highly intensive and eligible to receive 90% of emissions costs (the phase-out cut this to 89% for production in 2021) |

Emissions intensity thresholds

- The existing emissions intensity thresholds used to determine eligibility for IA were set 32. in 2009. A variety of measures were considered as being the basis for these thresholds, and emissions per million dollar of revenue measure was selected as:
 - a. it was considered reflective of the impact of emissions costs on profitability;
 - it was the simplest to collect and verify.
- These thresholds were based on a carbon cost of AU\$20 per tonne, analysis of Australian industry and political considerations, the Australian electricity allocation factor, and then adjusted for currency exchange rate to set NZ thresholds based on NZ\$25 per tonne. The intent of these thresholds is to reflect the extent to which emissions costs have an impact on firm profitability. The use of thresholds based on emissions per unit of revenue was chosen as a proxy for the impact of emissions costs on firm profitability.
- 34. Given the use of fixed carbon costs in setting these thresholds, they can be considered as a percentage of revenue. The highly emissions-intensive threshold of 1600 t CO₂-e /\$1 million revenue is equivalent to \$40,000/\$1 million revenue, or emissions costs of 4 per cent of revenue. Similarly, the moderately emissions-intensive threshold is equivalent to emissions costs of 2 per cent of revenue.

How industrial allocations are calculated

35. Firms carrying out an eligible activity can receive an annual allocation for their production during a calendar year. The number of NZUs they receive for 2021 production is calculated using the formula:

$$A = P \times AB \times LA$$

Where:

- A is the firm's allocation for a single product (NZUs)
- P is the firm's total output of the product (typically in tonnes)

- AB is the allocative baseline for the product of an eligible activity (t CO₂-e/unit of product¹²)
- LA is the level of assistance a particular activity receives (0.59 or 0.89 as based on the emissions intensity thresholds).

Allocative baselines

- Allocative baselines are the amount of emissions attributed to a unit of product of an eligible activity. An allocative baseline can include two components:
 - a. direct emissions emissions that result from the direct use of certain fossil fuels, direct use of geothermal fluids, and those that result directly from industrial processes
 - b. indirect emissions, especially those associated with the use of electricity this is calculated by the electricity allocation factor, a standard quantity of emissions that is attached to each megawatt hour of electricity used.
- 37. Allocative baselines were set in regulations in 2010 and based on activity data from the financial years 2006/07, 2007/08 and 2008/09. The baselines were calculated at the national sector level as industry averages, noting that some activities are only carried out by a single firm.
- 38. An example calculation is shown in the table below, where a firm producing 13,000 tonnes of protein meal during 2021 is eligible to receive an IA of 7,179 NZUs.

Table 4: Example industrial allocation calculation

| Activity | Product | Level of assistance | Allocative baseline | 2021 production (tonnes) | 2021 allocation (NZUs) |
|--------------|--------------|---------------------|------------------------|--------------------------------|------------------------------|
| Protein meal | Protein meal | 0.59 | 0.9360 | 13,000 | 7,179 |

Transition period for reduction in emissions intensity classification

- 39. Section 161A(5) of the Climate Change Response Act 2002 (the Act) requires a minimum five year delay before coming into force for any decision to revoke eligibility, or reclassify an activity from highly to moderately emissions-intensive, for an eligible industrial activity prescribed in regulation.
- 40. This delay exists to allow time for firms to adjust to being exposed to a greater proportion of the emissions costs incurred by carrying out the activity. An example of the need for delay is any inability of the firm to address cost increases due to forward contracts for supply at fixed prices.

Changes in emissions costs

- Emissions costs have fluctuated markedly since the introduction of the NZ ETS. A major driver until 2015 was the cost of internationally originated Kyoto units that were able to be imported and used to meet NZ ETS obligations. These traded at well under \$1 per unit.
- Since 2015, there has been an eleven-fold increase in the net emissions costs faced by eligible industrial activities in New Zealand. This increase has been driven by three factors:

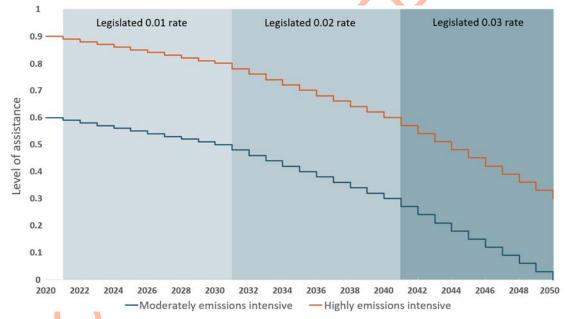
¹² Unit of product is tonnes for most, but not all, products eligible for IA

- a. the increase in NZU price, from \$15 in May 2015 to \$75 in April 2022
- b. the increase in NZUs required to meet obligations for one tonne of emissions, from 0.5 in 2015 to 1 unit now. This resulted from the 2018-2020 phased change from the one-for-two surrender obligation 13 to a one-for-one surrender obligation
- c. the beginning of the phase-out of IA, described further below.

Recent changes to industrial allocation policy

43. In 2020, the Government made changes to IA policy through the Climate Change Response (Emissions Trading Reform) Amendment Act (the ETR Act). The ETR Act introduced a phase-out of the level of assistance (LA in the formula above). The phaseout rate has started at a default rate of one percentage point each year between 2021 and 2030 and will increase to two percentage points (0.02) in 2031-40, and then three percentage points in 2041-50 (see figure 2).

Figure 2: Phase-out of the level of assistance for moderately and highly emissionsintensive activities



- The Act also enables the government to increase the phase-out rates for individual activities after 2025, and decrease them after 2030, at the recommendation of the Minister of Climate Change and based on recommendations from the Climate Change Commission.
- 45. Existing phase-out rates are expected to address any risk of future over-allocation arising as a result of business-as-usual improvement to emissions and energy efficiency. It would require significant mode-shift for changes to out-pace phase-out and result in allocation exceeding NZ ETS costs. The ability to adjust phase-out rates enables a response if this does occur.

¹³ For emissions from non-forestry activity up to and including 2016, firms were required to surrender one unit for every two tonnes of emissions. This was phased out over three years, and for emissions since 1 January 2019 firms have been required to surrender one unit for every one tonne of emissions.

46. This is premised on existing allocation being at appropriate levels; phase-out is not designed to address over-allocation that has arisen since the introduction of IA, although over time this would occur.

Identification of the policy problem

Review of industrial allocation policy

- The Government began a review of IA policy in late-2020 in response to emerging evidence of over-allocation.
- The first stage of the review collected production, emissions and revenue data from 48. firms carrying out four eligible activities: production of burnt lime, cement, cartonboard and cucumbers via a call for data through the New Zealand Gazette. Calculations used the methodology used previously to set allocative baselines and eligibility. The aim of the data collection exercise was to determine changes in the emissions intensity of a representative sample of activities and identify if material over-allocation was occurring.
- Ministry analysis of the collected data found that all four activities are being overallocated and that a more comprehensive review of industrial allocation policy should be carried out. A technical advisory group (TAG) was established to provide independent expertise on IA, trade, economics and climate policy to support the review. The TAG was asked to test evidence, analysis and policy options, to help draft the consultation document.

Consultation

- Cabinet agreed to publicly consult on a package of proposals to reform IA policy. Consultation ran from 8 July to 17 September 2021.
- 51. One hundred and ninety submissions were received, a large number of which repeated the same or very similar content. Thirteen submissions were from firms who are eligible to receive IA, as well as a number from groups that represent these firms. The Ministry published a summary of submissions. 14

Review of the electricity allocation factor (EAF)

- 52. The EAF is a key IA setting. It is a component of most allocative baselines and, as described above, is used to determine the amount of allocation activities receive for electricity use. The EAF is a fixed emissions factor and has been set in regulations since 2010. It is currently set at 0.537 tCO₂e/MWh.
- In 2021, the Government consulted on proposals to update the EAF methodology and value. Submitters were supportive of a new methodology for the EAF, and in August 2021 the Cabinet Environment, Energy and Climate Cabinet Committee invited the Minister to report back with further details on the implementation of the methodology [ENV-21-MIN-0041 refers].
- Updates to the EAF methodology are being progressed alongside this work. Any 54. updates to EAF methodology are dependent on amendment to sections 161A-E of the Act for implementation, these amendments are discussed in section 2.4 of this RIS.

Ministry for the Environment. 2022. Reforming industrial allocation in the New Zealand Emissions Trading Scheme: Summary of submissions. Wellington: Ministry for the Environment.

Climate Change Commission (CCC) advice

- In June 2021, the CCC provided final advice¹⁵ on New Zealand's transition to a low 55. emissions economy. This included recommendations for improving emissions pricing applied through the NZ ETS.
- The CCC recommended the government review IA policy to ensure it was fit for 56. purpose and explore other instruments to address the emissions leakage over the longer-term.

What is the policy problem?

Summary of context

- There is an ongoing need for IA to reduce the risk of emissions leakage in New Zealand. Emissions leakage would incur significant economic costs for New Zealand and likely lead to an increase in global emissions. Emissions leakage could result in economic regrets for New Zealand as a result of losing industrial capacity and business activity that may not return, even as emissions pricing becomes more widespread.
- 58. Future levels of IA should align with the government's broader climate change objectives. However, under current settings, New Zealand's IA policy results in overallocation, undermining the effectiveness of the NZ ETS to reduce emissions in line with emissions budgets and targets. Over-allocation also creates ongoing and substantial fiscal costs to the Crown.
- Increasing emissions costs for New Zealand industry relative to those faced by 59. competing firms in other jurisdictions increase the risk of emissions leakage. Net emissions costs per tonne of emissions faced by New Zealand industry eligible for IA have increased 11-fold since 2015, due to a combination of the removal of the one-fortwo modification to surrender obligations, increase in NZU price, and the commencement of the phase-out of IA.
- 60. As there is an ongoing and material risk of emissions leakage, appropriate protections for EITE industries are strongly warranted. IA policy provides this necessary support and should be maintained.

Over-allocation is a policy problem

- The government has collected evidence that some activities are being over-allocated and are receiving more NZUs than intended to minimise the risk of leakage. An example of over-allocation would be a highly emission-intensive activity receiving an allocation equal to 105 per cent of its actual NZ ETS costs – when the policy intent is for an 89 per cent allocation so that EITE firms are meeting some of their emissions
- There are two identified causes of over-allocation:
 - a. allocative baselines are out-of-date due to changes in a sector since allocative baselines were first set; and
 - b. eligibility decisions are out-of-date, resulting in levels of assistance higher than intended.

¹⁵ Ināia tonu nei: a low emissions future for Aotearoa » Climate Change Commission (climatecommission.govt.nz)

Current settings are out-of-date

- Current baselines and eligibility decisions were set in 2010 and based on activity data 63. from 2007 to 2009. The Act anchors eligibility and baselines to revenue, emissions and production data from the financial years 2006/07, 2007/08 and 2008/09.
- 64. Since 2010, most industries are assumed to have made improvements in energy and emissions intensity, including the closure of less efficient plants and some investments in fuel switching. The implication is that baselines and eligibility decisions no longer reflect the actual emissions intensity of eligible activities.
- While EITE firms continue to receive relatively fixed levels of support tied to historic allocative baselines and outcomes of eligibility tests, in some cases the actual emissions have decreased.
- Out-of-date allocative baselines mean that allocations no longer reflect the emissions from carrying out some activities. Out-of-date eligibility decisions could mean that some activities receiving an allocation are no longer at risk of leakage, or are incorrectly classified as highly emissions intensive.

Evidence of over-allocation

Data collected for the review of IA shows evidence of over-allocation. Table 5 shows the change in emissions intensity, the actual level of assistance, and intended level of assistance for production of burnt lime, cement, cartonboard, and cucumbers.

Table 5: Change in emissions intensity and estimated actual proportion of emissions costs met by industrial allocation for production of burnt lime, fresh cucumbers, cartonboard, and cement

| Activity | Intensity decrease since 2010 (%) | Intended level of assistance – emissions costs met by industrial allocation (%) | Actual emissions costs met by industrial allocation (%) |
|---------------|--------------------------------------|--|--|
| s 9(2)(b)(ii) | _{79.9} 16 | S | 305 |
| s 9(2)(b)(ii) | 35.8 | S | 124 |
| s 9(2)(b)(ii) | 15.0 | S | 105 |
| s 9(2)(b)(ii) | 8.3 | S | 98 |

- Extrapolating the findings from the 2020 data collection, over-allocation caused by outof-date allocative baselines could be up to 800,000 units, worth \$60million at the March 2022 carbon price of \$75 per unit. For the 22 activities where data was not collected, this estimate is based on an assumption that allocation drops by 10 per cent, due to a reduction in their allocative baseline. This assumption is conservative, and based on the activity (2)(b)(ll) with the lowest drop in allocative baseline from the 2020 data collection.
- 69. Extrapolating the findings from the 2020 data collection and retesting eligibility using existing thresholds would decrease allocation. This does not indicate over-allocation

 $^{^{16}}$ Note that this does not mean that emissions associated with this activity have reduced by this amount, as it does not include emissions that fall below the thresholds to face NZ ETS costs.

- due to out-of-date eligibility test outcomes though, as the eligibility thresholds are themselves also out-of-date.
- 70. Submissions and subsequent analysis have highlighted that the reliance on an emissions cost of \$25 in calculations setting the existing eligibility thresholds is an issue that needs to be addressed, given the current carbon price of \$75. Emissions intensity thresholds used in testing eligibility for IA need to be updated to remain reflective of emissions leakage risk.

Over-allocation is a problem

- 71. Over-allocation is a problem as it:
 - a. is inconsistent with the policy intent of IA;
 - b. reduces NZ ETS incentives to reduce emissions:
 - c. is a direct and indirect fiscal cost to the Crown;
 - d. affects the efficiency of the NZ ETS market;
 - e. could make it harder to link with overseas carbon markets.

Over-allocation is inconsistent with the policy intent of IA

72. An intention of IA policy is to reduce the risk of leakage while ensuring that EITE firms meet some of their emissions costs. EITE firms carrying out some activities are receiving a level of assistance greater than intended under the Act to reduce the risk of leakage, which for 2021 activity is deemed to be 0.59 and 0.89 for moderately and highly intensive activities respectively. Some EITE firms are receiving assistance for over 100 per cent of their actual emissions costs.

Over-allocation and NZ ETS incentives to reduce emissions

- IA was designed in a way to retain a 'net' emission cost on EITE industries when making choices about their activity. For example, a highly intensive activity should face an 11 per cent emissions cost in 2021, after receiving IA to meet 89 per cent of emissions costs.
- 74. Allocation above 100 per cent of an activity's NZ ETS costs could, in theory, motivate EITE firms to increase production and overall emissions, as they would profit from receiving more NZUs above their NZ ETS costs. This is only relevant to the point where the market can absorb additional production though, as IA is not the major source of revenue for these production activities.
- An intent of the NZ ETS is to support meeting emissions targets by pricing emissions. As over-allocation reduces the impact of the NZ ETS price signal, it limits the ability of the NZ ETS to contribute to meeting these targets via emissions reductions for these over-allocated industries.

Over-allocation is a direct and indirect fiscal cost

When the Crown allocates free units to industry, it is recorded as an expense in the government's financial statements. The direct fiscal cost of IA is the number of units allocated multiplied by the NZU cost recorded on the government books. At a price of \$75, the direct fiscal cost to the Crown of IA is in the order of \$600million per annum¹⁷.

¹⁷ Based on annual IA of approximately 8 million units. For context, the total number of units in the market is approximately 160 million, although this fluctuates annually and a large portion of these are held for future surrender obligations.

- Over-allocation means that the direct fiscal cost of IA is higher than it would be if 77. allocation was at the level intended. At a price of \$75, the cost of over-allocation is \$7.5million for every 100,000 units of over-allocation. If, as is expected, over-allocation due to out-of-date allocative baselines is around 800,000 units, then this source of over-allocation has a direct fiscal cost of \$60million per annum.
- There is also an indirect fiscal cost, as over-allocation reduces the number of NZUs the 78. government can auction every year. Annual auction volumes are the unallocated portion of the NZ ETS cap¹⁸. IA is removed from the cap to calculate the auction volume as NZUs that are freely allocated by the government cannot also be sold through auctioning. Over-allocation increases the relative IA portion of the cap. decreasing the auction volume.

Over-allocation affects the efficiency of the NZ ETS market

- 79. Over-allocation reduces the amount of units that could be sold at auction, however it theoretically does not affect the total volume of NZUs supplied into the NZ ETS market. The lower auction volume is balanced by firms receiving more units via allocation. If the carbon market is liquid, it does not matter if unit supply comes from auctioning or overallocation.
- 80. It is possible that over-allocated NZUs are more likely to be 'banked' for future compliance, and auction units are more likely to be traded. Firms retaining overallocated NZUs would be a rational choice as an effective form of hedging against future NZ ETS costs, including direct NZ ETS liabilities. This would mean overallocations reduce market liquidity (and therefore efficiency of price discovery), compared to auctioning, which undermines the effectiveness of the NZ ETS.

Over-allocation could make it harder to link with overseas carbon markets

- Over-allocation could become an impediment to linking with overseas carbon markets, because it is seen as a fundamental problem of environmental integrity. Other jurisdictions may be reluctant to link if they perceive the NZ ETS market to lack integrity because of widespread and substantial over-allocation.
- 82. This could make it harder for New Zealand to procure offshore mitigation to costeffectively meet emissions reduction targets or back units from the cost containment reserve. 19

Over-allocation could promote lower emissions intensity in industries

83. An alternative view is that allocations above 100 per cent of a firm's NZ ETS costs could provide additional incentive to EITE firms to improve emissions intensity and reduce emissions. The financial incentive to reduce emissions does not remain unchanged if allocation is reduced in response to firms reducing their emissions over time due to prospective financial returns from trading surplus IA. Some industry submitters stated that decisions on future investments in emissions reduction technology are in part dependent on receiving future over-allocation to be able to realise returns on these investments.

¹⁸ The volume of gross emissions covered by the scheme over an emissions budget period

¹⁹ The cost containment reserve (CCR) is a volume of units available for release in NZ ETS auctions if a trigger clearing price is exceeded. To the extent that sale of CCR volume causes the emissions budget for a period to be exceeded, this volume must be backed by either domestic means or offshore mitigation.

- 84. "Over-allocation" in these circumstances could support New Zealand's emissions reduction and economic goals.
- 85. To date, there is no evidence that reductions in emissions intensity have been driven by the financial returns from the sale of over-allocated units. As emissions costs increase, and the financial value of IA increases, this is expected to change.
- 86. Additionally, a financial incentive to improve emissions intensity and reduce emissions remains, regardless of how much IA a firm receives.

Over-allocation risks outweigh the benefits

- A summary of risks and benefits associated with over-allocation is presented in the 87. table below.
- 88. There is a tension in IA policy between reducing the risk of emissions leakage and broader climate objectives. Ensuring the integrity of IA means balancing these intentions. Although IA should continue to reduce emissions leakage, it should not be at the expense of our commitments to reducing emissions.
- 89. We have limited evidence of IA leading to investment in lower emissions. It would also be difficult to separate business-as-usual improvements and those that depend on allocation. This is because investments that reduce intensity often have financial drivers, other than IA. It is difficult to justify maintaining over-allocation, given that the benefits may be marginal.
- 90. For these reasons, we assess the risks outweigh any benefits.

Table 6: Over-allocation risks and benefits

| Over-allocation benefits | Over-allocation risks | |
|---|---|--|
| Rewards/encourages IA recipients for reducing/to reduce their emissions | Mutes NZ ETS incentives to reduce emissions | |
| | Direct and indirect fiscal cost to Crown/public | |
| | Decreases efficiency of the NZ ETS market | |
| | Could make it harder to link with overseas carbon markets | |
| | Inconsistent with the policy intent of IA | |

Will the phase-out of industrial allocation address over-allocation?

- 91. The legislated phase-out of IA described above is not intended to address current overallocation. The phase-out is premised on existing allocations accurately reflecting the emissions costs faced by industry. Any changes made to IA settings to address overallocation would also support the phase-out of IA to work as intended.
- However, with allocative baselines updated, the cumulative effect of the phase-out of 92. IA on allocation would reduce the risk of over-allocation occurring in future.

Secondary problems with IA

- The review of IA identified several technical problems with the policy, which could make it difficult to enable a broader package of reforms to IA settings now or in the future.
 - The process prescribed in the Act to update allocative baselines is cumbersome and a barrier to updating baselines to account for new emissions factors, changes to the EAF, or updates to the NZ ETS exemption thresholds.

- Streamlining this process would allow baselines to be easily adjusted whenever required, ensuring they are accurate and reflect the actual emissions intensity of activities.
- b. The Act allows for new industrial activities to seek eligibility for IA. However, the process for new activities to seek eligibility is unclear and difficult to meet, as eligibility is tied to historical base years. The Act is unclear about how eligibility would be assessed for new activities not carried out in the current base years.
- c. There is limited data available to monitor IA policy. Currently, firms with direct surrender obligations must submit an emissions return, and production data is collected for allocation applications. However, most of it is protected under confidentiality provisions. Indirect data for emissions and revenue is not gathered at all for allocation purposes. The Act allows for data to be collected for the purposes of a review, but this is not suitable for regular monitoring of IA. This means the government cannot easily assess the risk of overallocation.

What objectives are sought in relation to the policy problem?

- The objective of the IA reforms is to address over-allocation while ensuring the outcomes 94. of IA remain aligned with its policy objectives of minimising the risk of emissions leakage while supporting achieving New Zealand's domestic and international emissions reduction targets.
- 95. IA comes at a cost to the taxpayer and government, and is designed to reduce leakage risk while still ensuring that emissions intensive activities face a net NZ ETS cost across the firms carrying out the activity.
- 96. There is tension between addressing over-allocation and minimising leakage. Removing over-allocation increases the cost impact of the NZ ETS on industry, however EITE firms that receive an allocation of 100 per cent or more of their NZ ETS costs are not at risk of leakage as they do not face a net NZ ETS cost.
- 97. Exposing industry to a marginal emissions cost opens them to leakage. The intent is to address current over-allocation to reduce IA to levels deemed appropriate to mitigate the risk of emissions leakage.
- 98. Reforms that emphasise the prevention of leakage and minimising economic impacts on industry may be insufficient to support strong NZ ETS incentives for gross emissions reductions.
- Where possible, the continued provision of IA should not come at the expense of the integrity of the NZ ETS, nor achievement of the government's climate change mitigation goals. We therefore consider addressing over-allocation, addressing emissions leakage, and supporting the consistency of IA and the NZ ETS should take precedence when assessing reform options.
- 100. Consultation feedback suggested alternative purposes of IA, specifically that a purpose of IA is to incentivise improvements in emissions intensity. Note that while this is an implicit purpose of an output and intensity-based method of allocation, the government does not consider this to be the purpose of New Zealand's IA policy and there are other policies to achieve this more effectively. For this reason, we have not included an objective specifically related to incentivising improvements in emissions intensity.

Section 2: Deciding upon options to address the policy problem

What criteria will be used to compare options to the status quo?

- 101. Options to reform IA policy are assessed against three primary criteria set in relation to achieving the objectives described above. Two secondary criteria are used to further assess the effectiveness, workability and acceptability of different options.
- 102. In arriving at an overall assessment for each option, primary criteria will be weighted more heavily than the secondary criteria.

Table 7: Impact analysis criteria

| Criteria | Description | | | |
|---|--|--|--|--|
| Primary criteria | | | | |
| Support consistency of IA with the purpose of the NZ ETS | IA should be consistent with the purpose of the NZ ETS to drive emissions reductions in line with emissions budgets and targets. It should: | | | |
| | a. ensure that a marginal incentive is maintained for EITE firms to reduce emissions b. support the overall integrity and efficiency of the NZ ETS secondary market | | | |
| Address over-allocation | Actual levels of IA should align, as much as possible, with prescribed levels of assistance, removing existing overallocation and mitigating the risk of future over-allocation. | | | |
| | IA reforms should remove over-allocation for activities where the risk of emissions leakage has changed. Eligibility decisions should reflect the existing risk of emissions leakage. | | | |
| Minimise risk of emissions leakage | IA should continue to minimise the risk of emissions leakage. It should mitigate the loss of competitiveness for EITE firms that face higher costs because of the NZ ETS and reduce the risk of them moving production overseas and increasing global emissions. | | | |
| | Secondary criteria | | | |
| Improve regulatory certainty and predictability | Changes to IA should give EITE firms certainty with respect to their future allocation levels and eligibility status over typical investment horizons where return on investment is expected over a period of ten to fifteen years. | | | |
| Minimise compliance costs, administrative burden and complexity | IA should support an efficient NZ ETS, which minimises administrative costs, as well as compliance costs and burden for EITE firms. | | | |

103. Qualitative judgements against each of these criteria will be provided in line with the key below, with further description of analysis against each criterion provided for each option.

Key for criteria assessment

- much better than doing nothing/the status quo/counterfactual
- better than doing nothing/the status quo/counterfactual
- about the same as doing nothing/the status quo/counterfactual 0
- worse than doing nothing/the status quo/counterfactual
- much worse than doing nothing/the status quo/counterfactual

What scope will options be considered within?

- 104. In early 2021, Cabinet agreed to a terms of reference²⁰ for the IA review, setting the scope of options that were consulted on. The primary scope of the review focussed on current IA settings, including the legislated IA eligibility tests and allocation calculation settings.
- 105. The secondary scope considered longer-term changes to IA policy, including the introduction of alternative policies to address emissions leakage. However, the terms of reference explicitly noted that no immediate legislative changes were intended from the secondary scope considerations.
- 106. The IA review terms of reference informed the package of proposals included in the IA reform consultation document. These proposals were tested by the IA technical advisory group, which agreed that a broad suite of options to reform IA should be consulted on.

Out of scope matters and options

- 107. Cabinet agreed that the following matters and options would be out of scope of the IA review:
 - a. the phase-out of IA introduced in 2020 through the ETR Amendment Act;
 - b. updating the Electricity Allocation Factor (EAF) value and modelling methodology;
 - c. agricultural free allocation policy;
 - d. how the methodology for NZ ETS unit supply settings accounts for IA.
- 108. The IA levels of assistance and phase-out rates were considered in 2020. The prescribed levels were determined to be appropriate to mitigate current leakage risk. The 2019 IA phase-out RIS assessed the activities most at risk of leakage and determined the ongoing (and descending) level of assistance prescribed in the Act would reduce NZ ETS costs to the Crown, maintain the competitiveness of domestic EITE firms, and prevent them moving offshore as a direct result of NZ ETS costs.
- 109. The CCC will have an ongoing role on advising the government about setting levels of assistance, including whether specific rates should be applied to activities from 2025.

²⁰ Terms of Reference for the Industrial Allocation Policy Review

Overview of options

Approach to options in the analysis

- 110. This RIS considers complementary options that directly address the policy problem and achieve the objectives described in Section 1.
- 111. Over-allocation is caused by out-of-date IA allocation calculation and eligibility settings. The RIS, therefore, considers options to update those specific settings, as doing so will directly address the policy problem and support achieving the objectives of the IA reforms.
- 112. The RIS also considers various options to address the secondary, technical issues associated with IA policy. These options are necessary to support and enable the reforms to IA, but alone would not have an impact on levels of allocation.

Summary of options to reform IA to address over-allocation

- 113. The RIS considers the following sets of decisions/options to reform IA policy:
 - a. updates to IA calculations: we assess whether to immediately update allocative baselines with activity data from new base years;
 - b. updates to IA eligibility decisions and settings: this includes whether to immediately reapply the emissions intensity test with activity data from new base years, and reassess and update eligibility decisions. The RIS also considers provisions in the Act that delay changes to eligibility decisions for five years where they result in a change in classification from highly- to moderately emissions-intensive, or from moderately emissions-intensive to ineligible for IA;
 - c. frequency of updates: we assess whether any decision to make updates to allocative baselines and eligibility decisions should apply as a one-off or to embed periodic reviews and updates;
 - d. new base years: if allocative baselines are updated and eligibility is reassessed, new base years will need to be selected. The RIS considers different options for appropriate base years for the IA reforms;
 - e. technical updates to IA policy: this includes options to streamline updates to allocative baselines, improve the eligibility process for new industries seeking IA, and collect more activity data from IA recipients.

Māori and Te Tiriti o Waitangi implications of options being considered

- 114. Māori have a significant stake in climate policy. Climate change threatens the loss of culturally significant land, taonga species, and resources affecting the perpetuity of mātauranga and tikanga Māori. Over-allocation is detrimental to the impact of the NZ ETS in driving emissions reductions, and addressing this problem strengthens New Zealand's response to climate change.
- 115. There is a strong Tiriti and Māori interest in NZ ETS. This is driven by a commitment to reduce emissions and address climate change, and the potential impacts of emissions pricing on Māori involvement in forestry and agriculture – particularly as these sectors dominate Māori economic development and employment.
- 116. Assessing the Māori interest in IA policy is complex. IA is mainly of interest to EITE firms receiving an allocation - many of which are owned or majority-owned by overseas entities. As Māori-owned businesses largely do not receive IA, they would not be directly affected by changes to allocation or eligibility settings.

- 117. However, the Māori economy may be more exposed to the impacts of emissions leakage than the broader New Zealand economy.
- 118. Changes in IA would affect the profitability of industries that employ a high proportion of Māori compared to other ethnic groups (in manufacturing, agriculture and forestry). Also, Māori employment could be disproportionately affected in regions with a large Māori population, and where one or two EITE facilities dominate the local economy. This risk could be acute in rural areas with wood-processing plants. Still, the proposals set out here are unlikely to affect employment, as they retain enough assistance to reduce the risk of leakage and prevent the closure of industrial facilities.

Regional economies implications of options being considered

- 119. Emissions leakage could impact regional economies and employment if a large EITE firm or firms close and shift production overseas. This would reduce economic activity and employment.
- 120. For most activities eligible for IA, there are only one or two firms carrying out the activity. For these activities, we assess that the proposals recommended in this RIS would minimally impact regional economies given none would materially increase the risk of emissions leakage compared to the status quo. Large EITE firms carrying out these activities would retain enough support to maintain international and domestic competitiveness. Accordingly, higher marginal NZ ETS costs alone would be insufficient to drive production overseas.
- 121. For activities where there are a number of firms carrying out the activity, there could be some impacts on regional economies. This is because the net NZ ETS costs vary between firms carrying out the activity, as their emissions intensities vary. Updates could result in some relatively emissions inefficient firms closing, and their production occurring elsewhere within New Zealand or offshore. We do not hold recent data on the relative emissions efficiency among firms carrying out the same activity in these situations; and it is difficult to predict what, if any, impacts on regional economies would occur as a result of the recommended changes.

Section 2.1 Updates to industrial allocation calculations

- 122. This section considers options to update the allocative baselines used in IA calculations.
- 123. We assess two sets of decisions to update allocative baselines:
 - a. Decision 1: whether to update allocative baselines to reflect emissions intensity from recent years;
 - b. Decision 2: whether to update allocative baselines as a one-off or periodically.

Industrial allocation calculations decision 1 updating allocative baselines

- 124. This section considers updating of allocative baselines using new reference years to reflect recent levels of emissions intensity. There are no other accurate approaches to update allocative baselines.
- 125. Out-of-date allocative baselines result in levels of IA that do not reflect current emissions. It is expected that allocative baselines are set higher than would reflect current levels of emissions for most, if not all, activities. Updating allocative baselines to reflect recent emissions would reduce over-allocation, while retaining support at a level considered appropriate to address risk of emissions leakage.

What options are being considered?

Option One – Status quo, no changes to allocative baselines

Allocative baselines would not be reassessed and would remain unchanged. Allocations would continue to be based on an activity's emissions intensity from over 10 years ago.

Option Two – Update allocative baselines

127. Allocative baselines would be reassessed using recent reference years and updated as soon as possible.



How does the option compare to the status quo?

Table 8: Impact analysis of option to update allocative baselines

| | Option One – Status quo, no changes to allocative baselines | Option Two – Update allocative baselines |
|---|---|--|
| Primary criteria | | |
| Supports the purpose of the NZ ETS | 0 | + |
| Addresses over-allocation | 0 | |
| Minimises risk of emissions leakage | 0 | |
| Secondary criteria | 1 | |
| Regulatory certainty and predictability | 0 | - |
| Minimise compliance costs, administrative burden, and complexity | 0 | - |
| | | |
| Overall assessment ²¹ | 0 | + |

Supports purpose of the NZ ETS

- 128. As the status quo perpetuates over-allocation, net emissions costs are lower than intended by NZ ETS settings. Over-allocation undermines the objective of the NZ ETS to encourage industry to reduce emissions.
- 129. Option 2 would strengthen NZ ETS incentives for eligible activities to reduce emissions by removing over-allocations. For over-allocated industries, realigning allocations with the level of assistance prescribed in the Act would increase the net costs of emissions for EITE firms and incentivise some emissions reductions.
- 130. Reducing over-allocation will improve the efficiency of the NZ ETS market if it results in the decreased banking of units and increased market liquidity. Reduced allocation will increase demand in the primary and secondary markets; likely resulting in higher market prices which would increase abatement incentives across the economy.

²¹ Primary criteria are weighted more strongly than secondary criteria in arriving at an overall assessment

Address over-allocation

- 131. Option 2 would remove existing over-allocation caused by out-of-date allocative
- 132. Updating baselines with activity data from new base years would realign allocations to reflect the current emissions intensities of industrial activities. This would reduce overallocation.
- 133. The 2020 data collection exercise indicated that updating allocative baselines for these four activities would reduce IA by around 180,000 units per annum. Extrapolating the findings, the impact of updating baselines with recent data could reduce allocations to industry (7.7 million units in 2020) by about 800,000 units.
- 134. This estimate is derived from applying broad assumptions of how representative these four activities are, so needs to be treated with caution. For the 22 activities where data was not collected, it is assumed their allocation drops by 10 per cent, due to a reduction in their primary allocative baseline. This drop in allocation is reflective of the activity with the lowest drop in allocative baseline from the 2020 data collection, which has a very limited ability to mitigate emissions compared to other activities.

Minimises risk of emissions leakage

- 135. Over-allocation removes most, or all, of the net NZ ETS costs that EITE firms face. Accordingly, there is no risk of emissions leakage under the status quo.
- 136. Updating allocative baselines would increase net NZ ETS costs faced by EITE firms carrying out activities that are currently over-allocated. Exposure to greater marginal NZ ETS incentives would increase the risk of leakage.
- 137. However, we assess the actual risk of leakage would not change significantly compared to the status quo. Option 2 would realign allocations with the level of assistance the Ministry has previously deemed sufficient to mitigate the risk of emissions leakage.22

Improve regulatory certainty and predictability

138. Updating allocative baselines would reduce regulatory certainty compared to the status quo. EITE firms would have less certainty of their allocation levels before the implementation of new baselines. For some activities, there could be an abrupt and substantial change in the level of support once new baselines are adopted.

Minimise compliance costs, administrative burden and complexity

- 139. Option 2 would increase administrative costs compared to the status quo. The process for updating baselines would require the collection of activity data (through a gazettal process), calculation of new baselines (which will have to be independently reviewed and quality assured), and amendments to the IA regulations. This would be time consuming and resource intensive for the Ministry.
- 140. Data and analysis would need to go through an independent quality assurance process. This quality assurance is expected to cost upwards of \$1 million. This estimate is based on the costs involved when these baselines were set in 2010, while

²² The 2020 IA phase out RIS determined that a level of assistance of 0.89 for highly emissions intensive activities and 0.59 for moderately emissions intensive activities would be sufficient to the mitigate the risk of leakage for the most at-risk activities in 2021. The level assistance decreases over time at a rate commensurate with the ongoing risk of leakage and the required level of support.

- noting that these costs also included assessment of the eligibility tests that were carried out at the same time.
- 141. EITE firms would face higher compliance costs from having to provide recent activity data through the gazettal process. The monetary and time costs associated with proving new data could be high, and material relative to firm size. For firms that produce a number of products, gas, coal and electricity emissions have to be attributed to specific products as part of this exercise. For small firms, without dedicated accounting and finance staff, this process will be complicated, as was observed in the call for data for four activities that informed this review. In the past, some firms have engaged consultants to carry out the data provision process on their behalf

What option is likely to best address the problem, meet the policy objectives, and deliver the highest net benefits?

- 142. The preferred option is to update allocative baselines as it addresses over-allocation and supports the purpose of the NZ ETS. Maintaining current baselines would not address over-allocation and would be inconsistent with these objectives and the policy intent of IA.
- 143. Both options would effectively mitigate the risk of emissions leakage. Although the status quo reduces leakage risk, we assess that more support is currently provided than is needed to achieve this objective. Updating baselines removes over-allocation and retains enough support to maintain the competitiveness of the most at-risk EITE firms.
- 144. While updating baselines achieves the objectives of the IA reforms, it would reduce regulatory certainty and increase administrative and compliance costs. However, achieving the objectives outweighs the costs of updating the baselines.

What are the marginal costs and benefits of the option?

145. We consider the marginal costs and benefits for EITE firms and the government below.

| Affected groups | Comment | Impact | Evidence Certainty |
|-------------------------------|--|--|---|
| Additional costs | of the preferred option | compared to taking no | action |
| Regulated groups – EITE firms | We expect this option would reduce IA by around 800,000 NZUs per annum - split across 26 activities (see Table 9 for further detail) | \$60 million per annum | Medium – based on extrapolating from the 2020 data collection for four EITE activities |
| | Costs incurred complying with the requirements of the data collection exercise | Will vary from firm to firm, under \$1 million | Medium |
| Regulators | Implementing updated allocative baselines | Low | High – based on previous updates to emissions factors input data used in |

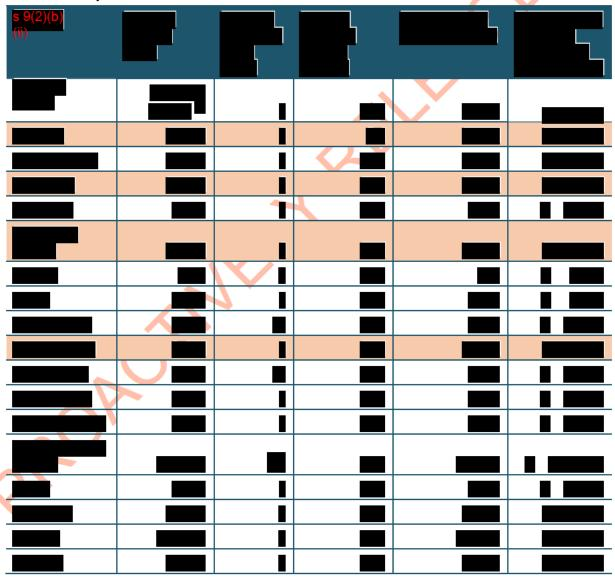
| | | | calculating emissions + feedback from the EPA | | | | |
|--|--|------------------------|---|--|--|--|--|
| Government | Costs incurred carrying out the data collection exercise and subsequent analysis – including independent quality assurance | Ca. \$1-\$2million | Medium – based on costs during previous data collection exercises | | | | |
| Total monetised costs | | \$60 million per annum | | | | | |
| Non-monetised costs | NA | NA | | | | | |
| Additional benefits of the preferred option compared to taking no action | | | | | | | |
| Regulated groups | N/A | N/A | | | | | |
| Regulators | N/A | N/A | | | | | |
| Government | This option would result in a direct cost reduction for the Crown and a corresponding indirect revenue increase if these NZUs were auctioned | \$60 million per annum | Medium – based on extrapolating from the 2020 data collection for four EITE activities | | | | |
| — (1 | | 400 :II: | | | | | |
| Total monetised benefits | | \$60 million per annum | | | | | |
| Non-monetised benefits | | Low | | | | | |

EITE Firms

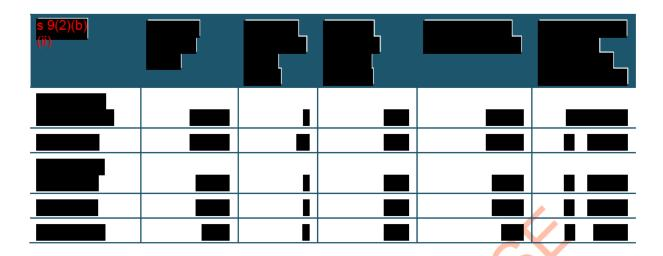
- 146. Updating allocative baselines would reduce allocations for firms carrying out activities that are over-allocated and reduce the profitability of these firms. EITE firms would receive fewer units and face higher marginal net NZ ETS costs. A reduction in allocations could increase the number of units a firm needs to source from NZ ETS auctions or the secondary market to meet any surrender obligations. A reduction in allocations would also mean EITE firms have fewer units to sell and offset indirect NZ ETS costs such as higher electricity costs.
- 147. The financial impact of updating allocative baseline is the resulting reduction in allocation multiplied by the value of allocated NZUs. Estimates of financial impacts are provided in Table 9 below.
- 148. These estimates of financial impacts are reliable for the activities covered by the 2020 data collection. For other activities, the estimate is based on a conservative ten percent reduction in allocative baseline which reflects expected business as usual improvements in energy and process efficiency. Estimates of financial impacts for these activities not covered by the 2020 data collection should be treated with caution, however the cumulative impact across industries is expected to be more reliable. IA for 2019 production is used as reference as production during 2020 was reduced for some activities due to the impacts of COVID-19.

- 149. For aluminium smelting, the estimated impact is calculated with reference to the 2022 update to allocative baseline that reflected the 2021 contract between Meridian Energy Limited and New Zealand Aluminium Smelters Limited (NZAS). Allocative baselines for NZAS are updated to take account of electricity-related contracts. NZAS is the only recipient of IA with adjusted calculations for new contracts. The recent update will result in NZAS' allocation reducing by approximately 2/3, meaning that it is inappropriate to use NZAS' 2019 allocation in these estimates of financial impacts.
- 150. Across activities, it is expected that updating allocative baselines will reduce profitability by approximately \$60million.

Table 9: Estimates of financial impacts of updating allocative baselines - 2019 data used as reference as production during 2020 was reduced for some activities due to COVID-19 impacts.







Government

- 151. Addressing over-allocation by updating baselines would reduce the fiscal costs to the government. This reduction in costs is equivalent to the reduction in profitability for firms carrying out eligible activities, estimated at \$60million.
- 152. It could also reduce the indirect fiscal costs by making more NZUs available for auction. This could support an increase in auction revenue over the emissions budgets.

Consultation feedback

- 153. There was support for updating allocative baselines using new base years. Of the 12 EITE industries that receive IA and submitted, six of them agreed that allocative baselines should be updated with new base years - including NZ Steel and Methanex, which account for over 40 per cent of allocations.
- 154. Those who did not support an update to allocative baselines were primarily concerned that this would undermine return on prior investments to reduce emissions and disincentivise future investments.
- 155. Some industry submitters claimed that future investments in emissions reduction technology are dependent on receiving over-allocation to be able to realise these returns. However, reducing emissions reduces the emissions costs faced in carrying out an activity, whether this results in units available to sell (revenue) or an equivalent reduction in emissions costs the net effect on profitability is the same.

Recommendation

156. We recommend the government update all allocative baselines to reflect recent activity. Analysis on how to reflect recent activity is provided in section 2.3 New Base Years.

Industrial allocation calculations decision 2 - frequency of updates to allocative baselines

157. This section considers whether updating of allocative baselines should be one-off or repeated periodically.

What options are being considered?

Option one – Counterfactual – a one off update to allocative baselines

158. Allocative baselines would be updated as soon as possible; however, they would not be subsequently updated in the future. IA amounts would be calculated using the new baselines.

Option two – periodic: annual or biennial updates to allocative baselines

159. Allocative baselines would be updated annually or every two years. The government would collect data, calculate new baselines, and amend the IA regulations every one or two years. Annual allocations would be based on the baseline prescribed in regulations for that particular year.

Option three – periodic: 5-yearly updates to allocative baselines

160. Allocative baselines would be updated immediately and then again, every five years. The government would carry out the process of amending regulations and prescribing new baselines in the year prior to the fifth year. For example, if baselines were updated in 2024, they would be updated again in 2029, with the update process beginning in 2027.

Option four – periodic: updates to allocative baselines occurring every 10 years, or a longer period

161. Allocative baselines would be updated every 10 years, or at a longer period. The government would immediately update baselines and then again in 10 years (or a longer period).

Option five – mixture: a one-off update to allocative baselines, with provision for updates in future

- 162. Allocative baselines would be updated as soon as possible. This would be complemented by introducing the power to update an activity's allocative baseline based on the conditions that:
 - a. it is no sooner than five years after the most recent update using new base years; and
 - b. can only occur based on evidence that the activity is receiving allocation at a level that it no longer faces a net-ETS cost.

How do the options compare to the status quo/counterfactual?

Table 10: Impact analysis of options to periodically update baselines

| | Option one: Counter- factual – a one-off update to allocative baselines | Option two: update allocative baselines annually | Option three: update allocative baselines every 5 years | Option four: update allocative baselines every 10 years or more | Option five: mixture – one-off update plus ability to recalculate with new base years after five years | |
|--|--|--|---|---|--|--|
| Primary criteria | | | | | | |
| Supports the purpose of the NZ ETS | 0 | - | | 0 | + | |
| Address over- allocation | 0 | + | 0.1/ | + | + | |
| Minimise emissions leakage | 0 | -1 | - | - | 0 | |
| Secondary criteria | | | | | | |
| Improve regulatory certainty and predictability | 0 | \\. | | - | - | |
| Minimise compliance costs, administrative burden and complexity | O ₀ | | - | - | 0 | |
| | | | | | | |
| Overall assessment ²⁶ | 0 | - | - | - | + | |

Supports purpose of the NZ ETS

- 163. All options result in IA continuing to be provided at a level sufficient to reduce emissions leakage risk, while maintaining an appropriate marginal incentive for gross emissions reductions.
- 164. Periodic updates introduce the perverse incentive for firms to delay improvements in emissions efficiency until after any update has occurred as this will 'lock-in' higher

 $^{^{26}}$ Primary criteria are weighted more strongly than secondary criteria in arriving at an overall assessment.

- allocation for longer after the improvements are made. For example, if we were to update baselines every ten years, eight years after a baseline update, a firm may be considering investing in emissions reducing technology but decide to postpone investment for another two years to avoid reducing their emissions prior to calculation of allocative baselines, and therefore avoid reducing their baselines and their allocation.
- 165. Some submitters were concerned that more regular updates would undermine future investment in emissions reductions. This is due to insufficient return on investment to justify the change. Any disincentive to investment in emissions reductions is in conflict with the purpose of the NZ ETS.
- 166. This concern is supported by research investigating how investments in clean technology relate to regulator response to these investments found that if firms expect allocation to be reduced in response, then their incentive to invest is moderated. This effect can be stronger than the incentive to reduce emissions.²⁷
- 167. The impact of phase-out of IA by reducing the level of assistance over time has a more significant impact than any subsequent marginal changes in emissions efficiency from an accurate baseline. Since allocative baselines were set, emissions efficiency has approximated the predicted 1% annual improvement for two of the four industries for which data collection occurred. Phase-out will be at 1% then 2% during the ten years following updates to allocative baselines, resulting in allocation reductions that exceed any expected business-as-usual improvements in emissions efficiency.
- 168. Regular updates to allocative baselines would further support alignment between IA volumes and emissions budgets, however any mis-alignment over the next decade is expected to be slight. Conversely, a one-off or infrequent update would increase the return on investment to industry for improving emissions efficiency.

Address over-allocation

- 169. Incorrect allocative baselines result in incorrect levels of IA. It is expected that allocative baselines are set higher than would reflect current levels of emissions for most, if not all, activities.
- 170. As described in Decision 1 above, all options remove current over-allocation by updating allocative baselines to reflect actual emissions from recent years – thereby removing current over-allocation. However, over the long-term new baselines could become out-of-date as BAU improvements in emissions intensity occurred.
- 171. An intent of the existing phase-out of IA is to address this risk, without the need for updates to allocative baselines. Phase-out will be at 1% then 2% during the ten years following updates to allocative baselines, resulting in allocation reductions that exceed any expected business-as-usual improvements in emissions efficiency.
- 172. If large technological breakthroughs improving emissions intensity occur in an industry, such as entire sectors moving to clean energy sources, New Zealand firms are likely to consider picking up that technology to reduce their exposure to emissions costs. Frequent updates to allocative baselines would diminish return on investment and disincentivise investment in this technology.
- 173. Having the ability to make adjustments to allocation to reflect this type of improvement is important. One approach to this already exists, the ability provided in the Act to increase phase-out rates for one or more eligible industrial activities. All alternatives

²⁷ Rosendahl and Storrøsten (2015), <u>ALLOCATION OF EMISSION ALLOWANCES: IMPACTS ON</u> TECHNOLOGY INVESTMENTS | Climate Change Economics (worldscientific.com).

(Options 2-5 above) introduce the ability to recalculate allocative baselines using new base years, meaning that any resulting over-allocation can be time-limited.

Address risk of emissions leakage

174. Over-allocation removes most or all of the NZ ETS costs that EITE firms face. All options described above update allocative baselines to reflect actual emissions, meaning that net NZ ETS costs will increase. Any increase in net NZ ETS costs increases the risk of emissions leakage.

Improve regulatory certainty and predictability

- 175. The status quo provides for high levels of regulatory certainty, as baselines are only updated once and EITE firms would receive IA at a rate calculated on the same allocative baseline into the future, and using known phase-out rate impacts on the level of assistance provided.
- 176. Frequent updates to allocative baselines would significantly reduce regulatory certainty compared to the status quo. EITE firms would have less certainty regarding annual allocations, particularly if baselines change within the shorter update period were significant. Large increases or decreases in baseline values could see substantial and abrupt shifts in allocations occur with little advance warning. This impact would be particularly acute under an annual update option, but much less of a risk if updates occurred at a lower frequency. In contrast though, infrequent updates would mean that an update based on outlier year data would remain in place longer.
- 177. Infrequent baseline updates would provide greater certainty to IA recipients than regular updates. Baselines fixed for 10 years or more, would provide certainty to EITE firms regarding their level of allocation over the longer period consistent with typical business investment horizons.
- 178. A one-off update would provide significant certainty compared to periodic updates given that baselines would not be changed again in the future. Some submissions suggested that a longer legislated period would provide a greater level of certainty than having no scheduled updates.
- 179. Annual updates would mean baselines reflect what occurred within the year. This makes them highly accurate but risks them reflecting unusual and aberrant factors. For example, if we updated baselines in 2020 or 2021, they would reflect the impact of Covid lockdowns (reduced output, less emissions, less revenue). If a baseline were updated in an unusual year, this could lead to a materially lower or higher allocation, although this would be mitigated by the smoothing effect of updates being calculated using data from multiple years.

Minimise compliance costs, administrative burden and complexity

- 180. All the options impose higher compliance and administrative costs relative to a one off update. Updates would require the government to regularly set new baselines, incurring additional administrative costs. This process would require the collection of new activity data, calculation of new baselines (which would have to be independently reviewed and quality assured), and amendments to the IA regulations to prescribe new baselines. These costs would be greater under options 2 and 3, which would see frequent updates.
- 181. Collecting new activity data and calculating new baselines is time consuming and expensive. Furthermore, new baselines need to be independently quality assured. In 2010, MfE incurred an external cost of over \$1 million for this independent quality assurance work, in addition to internal costs. The additional process of updating regulations, including consultation requirements, are an additional cost.

182. There would also be additional compliance costs for IA recipients that would have to provide activity data to the government to calculate new baselines. EITE firms intending to receive would be required under the Act to provide accurate activity data in accordance with the Gazette notice.

What option is likely to best address the problem, meet the policy objectives, and deliver the highest net benefits?

- 183. When comparing the options there are clear trade-offs between implementing frequent or infrequent periodic updates of allocative baselines.
- 184. Frequent updates (Options 2 and 3) would most reduce the risk of over-allocation in the future, however the legislated phase-out and the ability to set activity specific phase-out rates mean this risk is low. Frequent updates have a chilling effect on abatement investment as an element of the return on investment is removed; the ratcheting down of allocations following investment will disincentivise investment. This is negative against the purpose of the NZ ETS and achievement of emission budgets. Additionally, frequent updates would reduce regulatory certainty and increase administrative and compliance cost.
- 185. Conversely, a one-off or infrequent updates (Options 1 and 4) would improve regulatory certainty and impose only minimal, additional administrative and compliance costs, but by itself would be less effective at reducing over-allocation over the long-
- 186. The relative weighting of these factors in this decision is informed by the impact of the phase-out of IA, and that the impact of any inaccuracies in allocative baselines will be reduced every year as the level of assistance decreases. The level of assistance for IA is reducing by 0.01 per year until 2030, and then by 0.02 from 2030. For a moderately emissions intensive activity, this means that phase-out will reduce the level of assistance from 0.56 in 2024 to 0.42 in 2034, meaning a 25% decrease in IA for these activities over this period. We expect this to exceed any improvements in energy efficiency over this period, and that this will increase the risk of leakage for these activities.
- 187. A one-off update to allocative baselines is considered the most appropriate option to meet the policy objectives. Introducing the ability to recalculate allocative baselines for specific activities in future if they no longer face a net emissions cost best addresses the problem while providing an additional tool to address over-allocation arising in future.

What are the marginal costs and benefits of the option?

188. The option of a one-off update to allocative baselines and the introduction of an ability to recalculate using new base years (but not within five years of the last AB update involving a call for data based on new base years, and only with evidence that allocation for the activity is exceeding NZ ETS costs) has no material marginal costs and benefits beyond those described for the one-off update described in the previous section recommending updating allocative baselines as soon as possible.

Consultation feedback

189. Feedback was varied from support for a one-off update to more frequent (for example yearly, five-yearly and ten-yearly) updates to allocative baselines. One submitter suggested updates every two years. Those preferring a one-off update cited business certainty as a major factor.

Recommendation

- 190. We recommend option 5 allocative baselines would be updated as soon as possible. This would be complemented by introducing the power to update an activity's allocative baseline based on the conditions that:
 - a. it is no sooner than five years after the most recent update using new base years; and
 - b. can only occur based on evidence that the activity is receiving allocation at a level that it no longer faces a net-ETS cost.



Section 2.2 Updates to industrial allocation eligibility decisions and settings

- 191. There are several decisions relating to whether and how to reassess eligibility for IA. Should:
 - a. eligibility for IA be reassessed;
 - b. the five-year transition period for changes in eligibility remain or be changed;
 - c. additional emissions intensity eligibility thresholds or sliding scales be introduced:
 - d. the trade exposure test be updated.
- 192. All decisions have been considered and consulted on. For the last two decisions, we recommend retention of the status quo. Detail on these decisions has been included as an appendix to this RIS for completeness.

Industrial allocation eligibility decision 1 - reassessing eligibility

- 193. This section considers whether and how to reassess eligibility for IA.
- 194. Eligibility to receive IA is determined by trade exposure and emissions intensity tests. The original assessment of trade exposure for each of the activities eligible for IA is unchanged. Reassessment of eligibility is being considered solely with respect to reassessing emissions intensity.
- 195. The original assessments of emissions intensity are unchanged other than an update that came into force on 1 January 2014 when the emissions intensity was reassessed from moderately to highly emissions intensive for the manufacture of carbon steel from cold ferrous feed.
- 196. Existing thresholds are no longer reflective of the level of emissions leakage risk. The TAG suggested that any reassessment of eligibility would require thresholds to be updated. The thresholds used in testing eligibility are coarse, and do not consider industry-specific situations in 2022, including where current profitability would cease without allocation - causing shutdown and emissions leakage.
- 197. Existing thresholds were set using a methodology that required extensive assumptions and modelling, and was largely based on the model proposed for the Australian Carbon Pollution Reduction Scheme. They were calculated based on an emissions price of NZ\$25 a tonne and other aged data such as revenue and commodity prices.
- 198. Use of emissions as a proxy for emissions costs required use of a fixed emissions cost per tonne of emissions during subsequent calculations. Selection of a fixed emissions cost renders calculated thresholds insensitive to subsequent movement in emissions prices. NZU prices have varied between between \$15 in 2015 to \$86 in March 2022, currently (April 2022) sitting at around \$75.

What options are being considered?

Periodic updating of eligibility decisions is not being considered

- 199. This decision is around the level of confidence that existing levels of assistance appropriately reflect leakage risk.
- 200. Out-of-date eligibility decisions can only contribute to over-allocation if the risk of emissions leakage decreases, and this is unlikely over the short- to medium- term given the lack of carbon pricing in regions to which eligible industrial activities are most trade-exposed.
- 201. The phase-out of IA further contributes to risk of emissions leakage only increasing, not decreasing, over time.
- 202. We are not considering updating eligibility decisions periodically.

Option One – Status quo, do not reassess and update eligibility decisions

203. Eligibility decisions would not be reassessed or updated, and the eligibility status of industrial activities would not change.

Option Two – Reassess eligibility decisions using current thresholds

204. Eligibility of all activities receiving IA would be reassessed, using existing emissions intensity thresholds.

Option Three – Reassess eligibility decisions using thresholds recalibrated to reflect changes in carbon price

205. Eligibility of all activities receiving IA would be reassessed, using updated emissions intensity thresholds. Thresholds would be updated to reflect changes in carbon price to more accurately reflect carbon leakage risk.

Option Four – Reassess eligibility decisions using new thresholds developed to more accurately reflect current risk of emissions leakage

- 206. Eligibility of all activities receiving IA would be reassessed, using updated emissions intensity thresholds. Thresholds would be updated to accurately reflect current risk of emissions leakage.
- 207. It is possible that this would require thresholds to be set against a metric other than emissions per revenue, such as NZ ETS costs per unit of firm profitability. Current thresholds use emissions per revenue as a proxy for the impact of NZ ETS costs on profitability, whether this remains an appropriate proxy would need to be investigated.

How do the options compare to the status quo/counterfactual?

Table 11: Impact analysis of options to reassess eligibility

| | Option One – Status Quo, no reassessment of eligibility decisions | Option Two – Reassess eligibility decisions using current thresholds | Option Three – Reassess eligibility decisions using existing thresholds recalibrated to reflect changes in carbon price | Option four Reassess eligibility decisions using new thresholds to more accurately assess emissions leakage risk |
|---|---|---|---|---|
| Primary criteria | | | | |
| Supports the purpose of the NZ ETS | 0 | - | + | + |
| Addresses over-allocation | 0 | +/- (but introduces under-allocation) | + | + |
| Addresses the risk of emissions leakage | 0 | | + | ++ |

| Secondary criteria | | | | | |
|---|---|---|----|---|--|
| Regulatory certainty and predictability | 0 | | - | | |
| Minimise compliance costs, administrative burden, and complexity | 0 | - | - | | |
| | | | | | |
| Overall assessment ²⁸ | 0 | | 15 | + | |

Supports purpose of the NZ ETS

208. Eligibility tests are intended to reflect the risk of emissions leakage. All options will continue to impose financial incentives on firms to reduce emissions. This is because all firms receiving IA face emissions costs, regardless of the approach to eligibility testing. However, if eligibility is retested against current thresholds, there is a risk that these financial incentives are set inappropriately high relative to the intent of IA settings in the Act.

Address over-allocation

- 209. Over-allocation could be occurring because of out-of-date eligibility decisions and, therefore the status quo would not address over-allocation. The emissions intensity test for IA reflects that emissions intensive industries face material NZ ETS costs that impact on their profitability and increase their risk of leakage.
- 210. It is difficult to estimate the level of over-allocation occurring due to dated eligibility testing. This is due to the overlap between non-current emissions and revenue data with the impacts of out-of-date thresholds.
- 211. Existing thresholds do not reflect current leakage risk, largely because they are premised on an emissions cost of \$25. Option three goes some way to addressing this, however any point in time assessment with a fixed emissions cost as an input is insensitive to the impacts that future movement in carbon price have on the likelihood of emissions leakage.
- 212. Option four goes slightly further in addressing over-allocation by reflecting the risk of emissions leakage more accurately. Activities where emissions intensity improvements have occurred over the last ten years now have lower NZ ETS exposure on a per unit basis. However, this does not equate to a lower emissions cost in dollar terms. Emissions cost in dollar terms, and any misalignment with emissions cost faced by international competitors, is the driver of emissions leakage. If the allocation given to firms carrying out activities is no longer reflective of emissions cost, then this needs to be addressed as it could be causing over- or under-allocation.

 $^{^{28}}$ Primary criteria are weighted more strongly than secondary criteria in arriving at an overall assessment

Address risk of emissions leakage

- 213. Re-testing eligibility using existing thresholds imposes a significant risk of emissions leakage as current thresholds are based on underestimates of emissions cost impacts on firm profitability.
- 214. The two options (options three and four) of re-testing eligibility against updated thresholds are less exposed to this risk. Option four may do a slightly better job of addressing this risk, however this would depend on the metrics chosen, as option three would not reflect the impact that future carbon price changes would have on the risk of emissions leakage.

Improve regulatory certainty and predictability

215. Re-testing eligibility removes regulatory certainty and predictability. Firms know their existing level of assistance and are aware this will be reduced via the phase-out of IA. Re-testing against thresholds recalibrated to consider changes in market price involves the lowest level of regulatory uncertainty, as it keeps the framework considerations constant, while making an update based on the single and transparent factor of movement in carbon price.

Minimise compliance costs, administrative burden and complexity

216. Any re-testing imposes material administrative and compliance costs due to data collection, analysis, and quality assurance required to carry out this test. Option four imposes additional and significant complexity and administrative burden, including requirement of resourcing from other agencies.

Other considerations

- 217. Options three and four would require additional work. Recalibrating thresholds for carbon price would require selecting an appropriate carbon price. There is an obvious tension in using a carbon price above or below current market price to test for current emissions leakage risk. We identify four approaches for selecting carbon price, the first two are consistent with modelling work by MfE and other agencies, the fourth is to use with the methodology for setting the price of carbon used in calculating synthetic greenhouse gas levy rates and penalties for NZ ETS non-compliance:
 - \$62 the mean of year-on-year mid-points of auction reserve and cost containment reserve trigger price over the years that these are prescribed in regulation
 - b. \$89 the mid-point of cost containment reserve trigger price over the years that are prescribed in regulation
 - c. \$75 current market price
 - d. the price of carbon prescribed in regulations at the time that the first reassessments of eligibility using new base years occurs.
- 218. Re-testing eligibility against thresholds updated for a carbon cost of \$75 is predicted to result in some § 9(2)(b)(ii) activities currently classified as having a moderate emissions intensity being reclassified to having a high emissions intensity.²⁹ Some 9(2)(b)(ii) activities may lose their eligibility for IA. Re-testing eligibility against these

²⁹ Using data collection on emissions intensity from four activities, we have predicted the likely change in emissions intensity of similar activities currently receiving IA. We have used this to predict which emissions intensity threshold these activities would meet if we were to reassess eligibility using this approach.

- thresholds will almost certainly result in a small increase in IA, although this will be dampened by expected decreases in allocative baselines.
- 219. The original emissions intensity assessments do not reflect recent levels of emissions, emissions costs, production, or revenue. Re-testing using recent data and existing thresholds will not change the result from that originally assessed for some activities but is expected to do so for others.
- 220. Creating all new thresholds reflective of the level of emissions leakage risks faced by activities would require significant resourcing, data from industries, and input from other agencies. It will not be able to be completed in 2022. For this reason, option four is
- 221. Problems with the existing thresholds were raised by a number of submitters, especially that they were set based on a carbon price of \$25 and are no longer reflective of emissions leakage risk.

What option is likely to best address the problem, meet the policy objectives, and deliver the highest net benefits?

- 222. Reassessing eligibility using thresholds recalibrated for movement in carbon price (option three) and reassessing eligibility using new thresholds that accurately assess emissions leakage risk (option four) best support the purpose of the NZ ETS.
- 223. Option three, but more so option four, would address the risk of emissions leakage. Option two would not address the risk of emissions leakage as it uses thresholds based on a decade old carbon price.
- 224. None of the alternatives to the status quo provide EITE firms with regulatory certainty and predictability, but of the alternatives, option three is the best against this criterion.
- 225. Both options two and three would involve compliance costs and administrative complexity and costs. However, option four would be the most administratively complex.
- 226. Of the options presented, option three will deliver highest net benefits.

What are the marginal costs and benefits of the option?

227. If no activities change eligibility status as a result of retesting, then the only costs are those incurred by the Crown in carrying out this reassessment. It is unclear whether activities will change eligibility testing.

Consultation feedback

- 228. The was support for reassessing eligibility using new base years, including from large A recipients (Methanex, Graymont, and NZ Steel) who would remain at their current level of assistance if eligibility is reassessed against existing thresholds. Methanex wanted to see emissions intensity based on an average over multiple years. Horticulture NZ stated it was not opposed to an update of eligibility using new base years, but only if the benefit of doing so outweighed the costs of implementing such a change. Some other submitters in support of a reassessment wanted to see as many IA recipients as possible become ineligible.
- 229. Those who did not support a reassessment of eligibility thought this would penalise investments made to reduce emissions or create uncertainty. These submitters were mostly in the wood and pulp sector.
- 230. Submissions highlighted that any reassessment would need to also consider changes in context. Some submitters (predominantly industry - Pan Pac, WPI, WPMA, Evonik Peroxide, and Ballance Agri-Nutrients) wanted to see any new emissions intensity thresholds updated to consider increases in the cost of carbon.

Recommendation

- 231. Our recommendation is to reassess eligibility against existing thresholds recalibrated for carbon price, and to use the price of carbon prescribed in regulations at the time that these reassessments commence in recalibrating these thresholds.
- 232. Note that this is expected to result in a small increase in overall volume of IA, reflecting that a three-fold increase in cost of carbon clearly has a multiplier effect on the likelihood of emissions leakage.

Industrial allocation eligibility decision 2 – Should the five-year transition period for changes in eligibility remain or be changed?

- 233. Section 161A(5) of the Act requires a minimum five year delay before coming into force for any decision to revoke eligibility, or reclassify an activity from highly to moderately emissions-intensive, for an eligible industrial activity prescribed in regulation. In that time, an activity would continue to be eligible at its prior level of assistance. This delay does not apply to any reclassification from moderately to highly emissions-intensive.
- 234. The decision on whether to make changes to this fundamentally affects the benefit analysis on reassessing eligibility. If this transition period is retained, then any reassessment will not result in any reduction of allocation until 2029.
- 235. This delay exists to allow time for firms to adjust to being exposed to a greater proportion of the emissions costs incurred by carrying out the activity. This delay is legislated to prevent a material and immediate step-change in net emissions costs faced by a firm, and addresses the inability of the firm to address cost increases due to factors such as forward contracts for supply at fixed prices.

Option One – Status quo – retain the five-year delay before any reduction in level of assistance due to reassessment of emissions intensity

236. Retain the five-year delay before any reduction in level of assistance due to reassessment of emissions intensity.

Option Two –Remove the five-year transition

237. Remove the five-year delay before any reduction in level of assistance due to reassessment of emissions intensity eligibility.

Option Three - Reduce the transition period to one year

238. Reduce the five-year delay before any reduction in level of assistance due to reassessment of emissions intensity eligibility to one or two years.

Option Four – Reduce the transition period to two years

239. Reduce the five-year delay before any reduction in level of assistance due to reassessment of emissions intensity eligibility to one or two years.

Option Five – increase the transition period to ten years

240. Increase the five-year delay before any reduction in level of assistance due to reassessment of emissions intensity to a delay of ten years.

How do the options compare to the status quo/counterfactual?

Table 12: Impact analysis of options on five-year transition period

| | Option one: status quo - retain the five year delay | Option two: remove the five year transition | Option three: reduce the transition period to one year | Option four: reduce the transition period to two years | Option five: increase the transition period to ten years |
|--|---|--|---|--|---|
| Primary criteria | | | | | |
| Supports the purpose of the NZ ETS | 0 | + | + | 5 | - |
| Address over- allocation | 0 | + | + | * | - |
| Minimise emissions leakage | 0 | | | 0 | + |
| Secondary crite | eria | | | | |
| Improve regulatory certainty and predictability | 0 | | | 0 | + |
| Minimise compliance costs, administrative burden and complexity | 0 | 0 | 0 | 0 | 0 |
| | | | | | |
| Overall assessment ³⁰ | 0 | - | 0 | + | - |

Supports purpose of the NZ ETS

- 241. The existing delay to any reduction in over-allocation that is occurring due to an out-ofdate eligibility test will theoretically make it more difficult to meet targets and send intended emissions pricing signals. The expected magnitude (discussed in IA eligibility decision 1 below) of any such changes in terms of allocation volume is slight, so the impact on meeting targets is negligible.
- 242. However removing or reducing this delay will send appropriate emissions pricing signals early for any activities that are being over-allocated due to an out-of-date eligibility test outcome.

 $^{^{}m 30}$ Primary criteria are weighted more strongly than secondary criteria in arriving at an overall assessment

Address over-allocation

243. Removal or reduction of the five-year delay will result in any over-allocation attributable to incorrect emissions intensity classification being removed quickly, rather than continuing for five or more years.

Address risk of emissions leakage

- 244. Rapid increase in the net exposure to NZ ETS costs risks firms being unable to adjust to the cost impact, resulting in their closure and domestic production being substituted with production offshore. This is emissions leakage, as it is the movement of production offshore due to an emissions pricing impact. A transition period during which adjustments can be made reduces this risk.
- 245. Existing level of assistance is expected to be 'priced-in' to forward contracts, and the way in which provisional allocation is managed. This is understandable, as the legislative five-year notice period of any reduction of level of assistance provides a form of guarantee. Such pre-existing arrangements mean that firms are unlikely to be able to adjust to rapid, and likely unanticipated, reduction in level of assistance.
- 246. The regulatory impact analysis for the phase-down in IA concluded that rapid reduction in allocations could result in a credible threat to the competitiveness of some eligible activities simply as the net cost would be high enough to offset the margins of firms carrying out the activity.

Improve regulatory certainty and predictability

247. The five-year transition clause has been present since the introduction of IA. Removing this reduces regulatory certainty more broadly than simply in relation to the level of allocation that can be expected. A mitigation is that this legislative change could be delayed to not take effect until one or two years in the future, as any re-testing of eligibility will not be ready for implementation until then.

Minimise compliance costs, administrative burden and complexity

248. All options are similar with respect to compliance costs, administrative burden and complexity, noting that delays would mean that the minor administration costs to the government in processing IA applications would continue longer for any activities reassessed as ineligible to receive IA.

Additional factors

- 249. Firms are eligible to apply for IA provisionally, on the basis of level of production in the previous year. A "wash-up" takes place once actual production for the year is known, resulting in either a repayment or additional allocation.
- 250. Removing the delay entirely introduces the risk that firms will incur an unexpected cost of having to acquire units to make a repayment. In some instances, this could have a material and sudden impact on a firm's balance sheet and ability to meet current operating expenses. A delay of one year retains elements of this risk. A delay of two years removes this risk entirely.

What option is likely to best address the problem, meet the policy objectives, and deliver the highest net benefits?

251. A reduction of the transition period to fewer than two years addresses over-allocation as early as possible, however it imposes emissions leakage and regulatory certainty risks. If this policy decision is signalled in 2022, and amendment to legislation to achieve this enters into force in 2024, and will mean that firms will have four years

advance warning that their eligibility status for IA may reduce in 2026. Retaining the five-year transition period delays addressing over-allocation, however it addresses emissions leakage and regulatory certainty risks.

What are the marginal costs and benefits of the option?

252. There may only be minor marginal costs and benefits relating to this option beyond those already described above; it is difficult to be certain as the outcomes of new eligibility tests are hard to predict.

Consultation feedback

- 253. There were mixed views on whether the existing five-year transition period for changes in eligibility status resulting in reduced allocation should remain.
- 254. Feedback received fell into two categories:
 - a. remove or reduce to one year to allow any related over-allocation to be removed as soon as possible; and
 - b. retain, or increase to ten years to provide certainty and mitigate disruptive impacts from eligibility changes.

Recommendation

255. We recommend reducing the delay to two years.

Section 2.3 New base years

- 256. This section considers which base years to use for reassessing eligibility and updating allocative baselines. It also considers whether the financial years 2019/20 and 2020/21 should be excluded and/or whether weighting provisions should be used to account for any production and revenue distortions within activities resulting from COVID-19 and the government's response.
- 257. The options and analysis in this section assume that production and revenue distortions related to COVID-19 and the government's response are anomalies, and that demand and production will return roughly to 2019 levels.
- 258. This decision is supported by an options analysis but has not been given full Regulatory Impact Analysis (RIA) treatment as the marginal costs and benefits of the alternatives to the status quo are slight.

What options are being considered?

Option One – Counterfactual – Using 2016/17, 2017/18 and 2018/19 as base years

259. Any update to allocative baselines or reassessment of eligibility would use 2016/17, 2017/18 and 2018/19 as the base years. No weighting would be applied.

Option Two - Using 2018/19, 2019/20, 2020/21 as base years

260. Any update to allocative baselines or reassessment of eligibility would use 2018/19, 2019 and 2020/21 as the base years. No weighting would be applied.

Option Three – Using 2018/19, 2019/20, 2020/21 as base years, with weighting provisions

261. Allocative baselines would be updated, and eligibility reassessed using 2018/19, 2019 and 2020/21 as the base years. As with the approach taken when current eligibility status was calculated, firms could opt in to have the weighting applied when calculating revenue. Weightings used for the current eligibility status would likely not be fit for purpose and further analysis would be required to determine the appropriate weightings for this option.

Option Four - Using 2016/17, 2017/18, 2018/19, 2019/20, 2020/21 as base years, with provisions to account for COVID effects.

262. Allocative baselines would be updated, and eligibility reassessed using the financial years 2016/17, 2017/18, 2018/19, 2019/20 and 2020/21 as the new base years. Firms would submit data from all five years but could choose to have data from either 20219/20 or 2020/21 excluded.

How do the options compare to the status quo?

Table 14: Impact analysis of options for new base years

| | Option One – Using 2016/17 to 2018/19 as base years | Option Two – Using 2018/19 to 2020/21 as base years | Option Three – Using 2018/19 to 2020/21 as base years, with weighting | Option Four – Using 2016/17 to 2020/21 as base years, with ability to exclude one year |
|---|--|--|---|---|
| Primary criteria | | | | |
| Supports the purpose of the NZ ETS | 0 | 0 | + 0 | 5 *+ |
| Addresses over-allocation | 0 | + | 4 | ++ |
| Addresses the risk of emissions leakage | 0 | 0 | 0 | 0 |
| Secondary criter | ia | | | |
| Regulatory certainty and predictability | 0 | N. H. | - | - |
| Minimise compliance costs, administrative burden, and complexity | 0 | - | | - |
| | | | | |
| Overall assessment ³¹ | 0 | 0 | 0 | + |

Supports purpose of the NZ ETS

263. By the time IA reforms come into effect from 2024, data from 2016/17 will be almost a decade old. Using most recent financial years available as base years would most accurately reflect an activity's revenue, and emissions and associated costs. We consider distortions in production and revenue during 2019/20 and 2020/21 to be anomalies and expect production to mostly return to 2019 levels.

264. Using most recent year data means that IA most closely aligns to emissions budgets and targets. The approaches described in options three and four achieve this, while addressing any COVID-19 impacts on production and emissions efficiency.

³¹ Primary criteria are weighted more strongly than secondary criteria in arriving at an overall assessment

265. We expect IA would be sufficient to maintain marginal incentive for gross emissions reductions under all options, because each option will continue to impose financial incentives on firms to reduce emissions. This is because all firms receiving IA face emissions costs, regardless of the approach to financial years and any weighting.

Address over-allocation

- 266. It is difficult to predict the impact of including data from the 2019/20 and 2020/21 financial years without allocation data for 2021 calendar year activity and because COVID-19 and the government's response has impacted industries and regions differently. Firms could have experienced increases, decreases or no change to their emissions efficiency and revenue. Many EITE activities were considered essential services during lockdowns.
- 267. The impacts of COVID-19 and the government's response were particularly acute for some industries and regions. For example, activities that reduced production at times during the 2020 and 2021 calendar years could also have reduced their emissions efficiency if production reduced but emissions did not reduce proportionately. This would have the effect of increasing the activity's allocative baseline and therefore a firm's allocation.
- 268. Using production and emissions data from additional financial years (option four) would smooth out impacts due to year-on-year dips and peaks in production, emissions, and revenue.

Address risk of emissions leakage

- 269. We expect that under all options, the level of IA would be provided at a level sufficient to reduce emissions leakage risk.
- 270. Weighting provisions and/or the inclusion of data from additional financial years (options four and five) would help smooth out any COVID-19 related distortions with impacts for production and revenue data and therefore may better address the risk of emissions leakage

Improve regulatory certainty and predictability

- 271. All options introduce a level of regulatory uncertainty by using new financial years to update allocative baselines and reassess eligibility. However, each option offers some predictability as they are all relatively simple for industry to apply. Some industry submitters supported including the 2019/20 and 2020/21 financial years. For example, two large allocation recipients were comfortable using these base years as they operated throughout the COVID-19 lockdowns.
- 272. Using a single approach across all activities to address COVID-19 impacts during the 2019/20 and 2020/21 financial years does not recognise that COVID-19 and the government's response impacted firms differently. Options three and four address these impacts, and support regulatory certainty. These options reflect that firms and activities have been impacted by COVID-19 differently and would ensure that no activity would be penalised be a weighting approach.

Minimise compliance costs, administrative burden and complexity

- 273. Options without weighting provisions are administratively simple to implement. Using data from five financial years and removing data from one of these years (option five) would also be simple to implement.
- 274. Determining the appropriate level for revenue weighting under option four, however, would be complicated. For the current eligibility status, the appropriate weighting was the outcome of an analysis of average commodity price spikes across the ANZ

commodities index. A regression analysis and time series projection were applied to develop an expected price in several key sectors for New Zealand. Commodities index prices were compared against the expected prices in the three historic years. This analysis was used to provide a guide of the extent to which the price spike deviated from 'normal' prices to suggest an appropriate weighting.

275. Under each option, data should be simple for the government to verify.

What option is likely to best address the problem, meet the policy objectives, and deliver the highest net benefits?

- 276. This is finely balanced between options 1 and 4. Option 4 has the advantage of using more recent data whereas option 1 has a minor advantage of limiting COVID-19 effects on baseline calculations.
- 277. We prefer option 4 because it includes data from more recent financial years whilst smoothing out any distortion by the inclusion of data from additional financial years. Option 4 also appears fairer by giving firms a choice of which data to include in their calculations

Recommendation

278. We recommend using data from 2016/17, 2017/18, 2018/19, 2019/20, 2020/21 as base years for updating allocative baselines and reassessing eligibility. Firms should also be given the option to exclude data from either the 2019/20 or 2020/21 financial years.

Section 2.4 Technical updates to industrial allocation policy

Technical updates decision 1 – simplify updates to allocative baselines

279. This decision is not being given full RIA treatment as the marginal costs and benefits of the alternatives to the status quo are considered to be slight.

Option One - Status Quo

280. Retain the current process for updates to allocative baselines.

Option Two – Simplify updates to reflect changes to emissions factors and EAF

281. Modify the current process for updates to allocative baselines.

Analysis

- 282. Under sections 161A–161E of the Climate Change Response Act 2002, the allocative baselines for an activity cannot be updated without following a prescribed process that requires:
 - a. a Gazette notice;
 - b. those carrying out the activity to calculate specified emissions, revenue and production using a prescribed methodology, and submit these calculations;
 - c. using the calculated data when updating a baseline.
- 283. Emissions factors and the EAF are included in calculations of allocative baselines. Additionally, NZ ETS exemption thresholds determine if a participant is subject to surrender obligations or not. These two factors, and the NZ ETS exemption thresholds affect the calculation of the direct and indirect emissions costs faced in carrying out the eligible activity. However it is not currently possible to easily update allocative baselines to reflect these changes. Failure to update allocative baselines to reflect changes in these factors or exemptions thresholds risks firms being under- or overallocated relative to these emissions cost impacts.
- 284. This change proposes enabling allocative baselines to be re-calculated using previously submitted data to reflect changes such as an updated EAF, emissions factors, or NZ ETS exemption thresholds so that the baselines accurately reflect NZ ETS costs. Further, as these technical changes would already be enabled, this change proposes removing the need to consult on these updates.
- 285. The EAF work is largely redundant if this is not progressed, as updating EAF only affects allocation if allocative baselines are able to be easily updated to reflect these EAF updates.
- 286. Submitters, including IA recipients, were broadly supportive of this change, although some suggested that it would create too much uncertainty for business.
- 287. The work on updates to the electricity allocation factor considers approaches to smooth any changes by reflecting several years rather than impacts from a single point year, this reduces the level of uncertainty faced. Similarly, any changes to emissions factors are subject to a full consultation process during which feedback is considered.

Recommendation

288. We recommend enabling allocative baselines to be re-calculated using previously submitted data to reflect changes to NZ ETS settings that affect emissions costs, such as NZ ETS emissions factors, the EAF, and NZ ETS exemption thresholds, and that these updates are not subject to data collection or consultation requirements.

Technical updates decision 2 – new activity eligibility

- 289. This section considers whether new activities should be able to seek eligibility for IA and if so, what the process for seeking eligibility should be.
- 290. The current process for new activities to seek eligibility is tied to historical base years. This makes it unclear and difficult for new activities to meet eligibility criteria if they have developed since the current base years or have not been carried out in New Zealand before and therefore don't have appropriate or verifiable data.

What options are being considered?

291. There are five, mutually exclusive options being considered detailed below.

Option One – Status quo, no change to process for new activities to seek eligibility for industrial allocation

292. The Act currently allows new industrial activities to seek eligibility for IA. Under this option, this would continue, using the existing eligibility test.

Option Two – No change to process for new activities to seek eligibility for industrial allocation but process clarified in the Act

293. New industrial activities would continue to be allowed to seek eligibility for IA, using the existing eligibility tests. The Act would be amended to improve and clarify the process for potential new IA recipients. As part of the emissions intensity test, firms could use their most recent activity data.

Option Three – No new activities can seek eligibility

294. New activities would not be allowed to seek eligibility for IA.

Option Four – New activities can seek eligibility if they can prove environmental benefits

295. New activities could seek eligibility, but firms would have to show that it would have an environmental benefit over current eligible activities. For example, supporting the production of biofuels would support New Zealand's climate change response goals by competing with fossil fuel production³². Proof of environmental benefit would be required in addition to meeting the existing eligibility test. More work would be required to determine how firms would demonstrate and how the government would verify environmental benefits.

Option Five – Firms can ask to have new activities considered for eligibility for industrial allocations, and this is assessed against new eligibility considerations

- 296. New activities would be able to seek eligibility for IA under a new test using the same criteria, outlined in the Act³³, that the Minister must consider when making recommendations about phase-out rate increases, for example:
 - a. Any targets or budget set for reducing emission of greenhouse gases

³² WMPA submission example

³³ Sections <u>5ZOB</u>, <u>84C</u>(3) and 161A and 161C

- b. the risk that the value of the allocation for the activity will exceed the cost of meeting the emissions trading scheme obligations in relation to the activity
- c. the availability of low-emission technology related to the activity
- d. the proper functioning of the emissions trading scheme.

How do the options compare to the status quo/counterfactual?

Table 15: Impact analysis of options for new activity eligibility

| Table 13. Impact | Option One – Status Quo | Option Two – current process is clarified in the Act | Option Three – No new activities can seek | Option Four - New activities can seek eligibility if they can prove | Option Five - New activities can seek eligibility if they are eligible |
|---|----------------------------------|--|---|---|---|
| | | and riot | eligibility | environmental benefit | under a new eligibility test |
| Primary criteria | | | | | |
| Supports the purpose of the NZ ETS | 0 | 0 | 18 | + | + |
| Addresses over-allocation | 0 | 0 | 0 | 0 | 0 |
| Addresses the risk of emissions leakage | 0 | 0 | - | + | + |
| Secondary criter | ria | | | | |
| Regulatory certainty and predictability | 0 | + | + | - | + |
| Minimise compliance costs, administrative burden, and complexity | 0 | 0 | ++ | | - |
| | | | | | |
| Overall assessment ³⁴ | 0 | 0 | - | + | + |

 $^{^{34}}$ Primary criteria are weighted more strongly than secondary criteria in arriving at an overall assessment

Support the purpose of the NZ ETS

- 297. Neither the status quo nor option two have a particular impact on meeting emissions budgets and targets. Given other economic barriers such as the increasing NZ ETS costs and the phase-out of IA, it is unlikely that a highly emissions-intensive industry would attempt to set up in New Zealand and apply for IA.
- 298. Option three aligns well with the objective of the NZ ETS and could help our short-term climate commitments to reduce domestic emissions. This option would reduce the risk that IA encourages new EITE firms to move to New Zealand, increasing domestic emissions and the risk of future increases to IA volumes because of new activities. However, this risk is low, and, in the long run, this proposal could unfairly favour more emissions-intensive activities over other alternative, less emission-intensive activities that could emerge in future. This is a form of emissions leakage.
- 299. Both options four and five, could help ensure that new activities are not restricted from establishing in New Zealand due to emissions costs. This could also help New Zealand to reduce domestic emissions and meet emissions budgets by removing barriers for new activities moving to New Zealand, potentially competing with, and displacing, existing activities that are more emissions intensive.

Address over-allocation

- 300. The status quo and options two, four and five would neither address nor contribute to over-allocation, assuming the new activity has a current allocative baseline. However, this would increase direct fiscal costs of IA by increasing the overall volume of IA, under the NZ ETS. This would also increase indirect fiscal costs of IA, by reducing New Zealand's volume of units available for auction.
- 301. Option three would help avoid increases in emissions and pressure on budgets and avoiding increases in the direct and indirect costs of IA.

Minimise emissions leakage

- 302. The status quo and options two, four and five recognise that technology changes and industry development could give rise to new activities that are at risk of emissions leakage. However, under the status quo and options two and three, the existing test relies on an emissions threshold test that is less likely to accurately reflect leakage risk than when first set.
- 303. Option five would allow a more nuanced assessment of actual leakage risk. Work to develop this option further would need to minimise any risks that this process is, or is viewed as being, more permissive than the eligibility process for existing activities.
- 304. Option three would not address the risk of emissions leakage. If the NZ ETS becomes a barrier to new industries from moving to New Zealand that are less emissionsintensive than current activities, this would increase global emissions and be a form of emissions leakage. This could mean New Zealand misses out on the economic gains of a new industry, and the climate benefit of a less emissions-intensive activity.

Improve regulatory certainty and predictability

- 305. The current process is currently unclear and difficult for new industries to meet. Clarifying the process (option two), including which base years can be used, in the Act would improve regulatory predictability for relevant firms.
- 306. Option three provides regulatory certainty and predictability by sending a clear signal to industry.

- 307. Although it retains the possibility of new activities becoming eligible, option four would likely involve a complex assessment, making it more difficult for recipients and potential recipients of IA to understand and creating uncertainty for applying firms.
- 308. Option five would involve a more complex assessment than the status quo but aligns with the process for any increase to phase-out rates so is an assessment that IA recipients and officials are familiar with.

Minimise compliance costs, administrative burden and complexity

- 309. Under the status quo and option two there are some additional administrative costs to assessing eligibility but no more than currently.
- 310. Option three would provide administrative simplicity by avoiding future administrative costs from assessing eligibility.
- 311. Option four would likely require extensive, complex analysis to quantify and then verify why and how these activities have better environmental outcomes and could create significant administrative costs to government.
- 312. Option five would be more administratively complex than the status quo.

What option is likely to best address the problem, meet the policy objectives, and deliver the highest net benefits?

- 313. There are clear trade-offs underpinning the decision to allow new activities to seek eligibility and how to determine eligibility. Option two is very similar to the status quo.
- 314. If all new activities are ineligible for IA (option three), this supports regulatory certainty and predictability and reduces administrative costs and complexity. Although it would align with objectives of the NZ ETS in the short term, it would not in the long term. Further, it would not address the risk of emissions leakage.
- 315. Options four and five would support the purpose of the NZ ETS in the long term and help minimise the risk of emissions leakage. However, option four would not provide much regulatory certainty and predictability whereas option five would. Option four would also be complex and administratively costly. Option five would minimise administrative complexity and costs by aligning with considerations for increasing phase-out rates.
- 316. These trade-offs suggest that options four and five best achieve the objectives of the NZ ETS and minimise the risk of emissions leakage. Of the two options, option five is preferable given it provides more regulatory certainty and minimised administrative burden and complexity.

What are the marginal costs and benefits of the option?

EITE Firms

317. New activities being able to seek eligibility could benefit firms in EITE industries that have developed since the base years and new activities not carried out in New Zealand before. For those firms concerned about the impact of emissions costs on the viability of their production, being able to seek eligibility for IA may help to reduce the cost of emissions as a barrier.

Regional economies

318. New activities being able to seek eligibility for IA could have flow-on effects in some regional economies. Given the significant contribution that existing EITE firms make to regional economies, if a new production were supported to set up in New Zealand this could result in significant employment opportunities.

319. Flow-on effects such as this are likely to be minimal given other costs imposed by the NZ ETS such as fuel and electricity are more material and more likely to drive the types of business decisions that would have an impact for regional economies but IA could help

Māori/Iwi

- 320. Flow-on effects of new activities being able to seek eligibility could increase employment opportunities in regions, including in regions with large Māori populations.
- 321. This could benefit firms, with significant Māori interests, in industries that have developed since the base years.

Government

322. If new activities can seek eligibility, this would increase the direct costs of IA by allocating more NZUs. It would increase the indirect costs of IA and more units being allocates as part of IA would mean fewer units are able to be auctioned in the NZ ETS market.

Consultation feedback

- 323. There was support from industry for the status quo with the addition of amendments to the Act to clarify the process for new activities to seek eligibility. This option is supported by Golden Bay Cement who said that eligibility should be treated consistently, i.e. between new and existing activities.
- 324. There was some support for option two, the majority being individual submitters and some environmental groups. Typically, these submitters did not want new activities to be eligible for IA. Energy Resources Aotearoa said that new activities should not be able to seek eligibility as they are able to factor the NZ ETS into their commercial
- 325. Most submitters in support of new activities being allowed to seek eligibility were supportive only if there were environmental benefits to these new activities. Ngai Tahu and some environmental organisations were supportive of new activities being able to seek eligibility if this did not cause a rise in emissions and/or if these activities did not use fossil fuels. Some submitters thought new activities should only be allowed if they were replacing a higher-emitting activity. One energy submitter, however, expressed concern that the process for determining environmental benefit would be too subjective.
- 326. Option five was not included in the public consultation. However, some submitters were supportive of caveats for new activities seeking eligibility. Industry (Pan Pac, Evonik Peroxide, Balance Agri-Nutrients, Winstone Pulp International (WPI), and a group of reconstituted wood panel businesses (RWPS)) were supportive of an assessment of the benefit to global emissions. This option could also help address concerns from some stakeholders that the eligibility process would be too subjective.

Recommendation

327. We recommend that new activities are able to seek eligibility for IA under a new test using the same criteria, outlined in the Act³⁵, that the Minister must consider when making recommendations about phase-out rate increases.

³⁵ Sections <u>5ZOB</u>, <u>84C</u>(3) and 161A and 161C

Technical updates decision 3 - reporting of data

- 328. This section considers whether to require additional reporting of data by IA recipients.
- 329. This decision is not being given full RIA treatment as the marginal costs and benefits of the alternatives to the status quo are considered to be slight.
- 330. Firms currently report their production data to EPA as an input into their application for IA. Allocation amounts are published, so for activities including only one product it is possible to derive production. Direct emissions from industrial processes are published, however not the component energy emissions, whether they be direct (e.g. coal combusted for energy) or indirect (via ETS cost component).

What options are being considered?

Option One – Status Quo – Existing reporting

331. Firms continue to report only production data within IA applications, allocation amount is published at a firm and activity level.

Option Two – Mandatory reporting of emissions and production data

332. Requiring firms receiving IA to additionally report the emissions considered in calculating their allocative baseline.

Option Three – Mandatory reporting of emissions, production, and revenue data

333. As for option two above, with the addition of reporting revenue data.

Option Four – Voluntary reporting of some or all data described in options two and three

334. Firms are not required to report data beyond that already included in IA applications. Firms are encouraged to report additional data.

Option Five - Enhanced status quo

335. Firms continue to report only production data within IA applications, however the Act is clarified to easily allow these data to be shared with the Ministry and the Climate Change Commission.

Analysis

- 336. Additional emissions data is only relevant if informing decisions on recalculation of settings. Providing this additional data would impose a significant overhead on IA recipients. Given the relatively small number of IA recipients, the Ministry considers that it is possible to recognise material changes to firm processes without the need for annual provision of additional data.
- 337. Revenue data is only required for assessment of eligibility on the basis of emissions per revenue. Revenue is not an item the Minister or the Commission must consider when recommending regulations to amend phase-out rates. Given that we are recommending either not re-testing of eligibility, or a one-off update, there is no reason to require ongoing revenue reporting. Excluding revenue from mandatory reporting also removes a concern raised by submitters around accounting standards and security of financial information provided.
- 338. Submitters highlighted that the incomplete information likely to result from voluntary reporting of data would render it not that useful.

339. The Act imposes obligations to keep data provided in IA applications confidential. This means that an administrative overhead on agencies occurs whenever this data is sought for policy or monitoring purposes.

Recommendation

340. No additional data reporting requirements, but clarify that data submitted in IA applications will be shared with the Ministry for the Environment and the Climate Change Commission.



Section 3: Delivering an option

How will the new arrangements be implemented?

- 341. Implementation of the recommendations above will be relatively straightforward, as they are technical changes to an existing policy and legislative framework.
- 342. Amendments to the Climate Change Response Act will be required to implement the recommendations in this RIS. These amendments are planned for inclusion in a 2022 Climate Change Response (Emissions Trading Scheme and Other Amendments) Amendment Bill.
- 343. After the necessary amendments have occurred, a small number of steps will be required to fully implement these recommendations.
- 344. A data collection process will need to occur to implement updates to allocative baselines and retest eligibility for IA. This requires a Gazette notice calling for data, describing the methodology to be used and providing tools to support submission of these data. Firms carrying out the activity are required to submit data in response to this call for data.
- 345. s 9(2)(f)(iv)
- 346. Analysis of submitted data will then need to take place. This will require external review and quality assurance, and is expected to involve engagement with firms that have submitted data to seek clarifications or confirm assumptions made.
- 347. Any proposed updates to allocative baselines or eligibility status will require amendment of the Climate Change (Eligible Industrial Activities) Regulations 2010. These updates can be implemented with retrospective effect. It is expected that the first updates will take effect from 1 January 2024, and incorporated into final allocation decisions for 2024 activity on the basis of production data reported in 2025.
- 348. Subsequent updates to allocative baselines to reflect changes to EAF, emissions factors, or updates to NZ ETS exemption thresholds would occur annually, and without need for consultation.

How will the new arrangements be monitored, evaluated, and reviewed?

- 349. Existing monitoring, evaluation, and review of IA is light.
- 350. Firms make annual applications to the EPA for IA. These are reviewed, then processed and allocations transferred to applicants. Firms face compliance action if incorrect IA applications are submitted. This would not change, however the ability for the EPA to share information in IA applications with the Ministry for the Environment and the Climate Change Commission would be clarified. This will result in additional scrutiny on IA.
- 351. Allocations to firms for each activity will continue to be published as required under section 86B of the Act.
- 352. This allows allocation to be monitored, evaluated, and reviewed easily. Changes to industrial processes or industry composition that could affect accuracy of allocative baselines will continue to be monitored, and contribute to any decisions to either request advice from the Commission on changes to IA phase-out rates under section 5ZOB of the Act, or recalculation of allocative baselines in reference to new base years, as introduced by the recommendation with respect to frequency of allocative baselines.

Appendix: Decisions for which no regulatory change is recommended

- 1. The following decisions in relation to IA eligibility were consulted on, however the recommendation is to retain the status quo.
- For completeness, we include the analysis informing these recommendations below. 2.

Industrial allocation eligibility decision 3 - Should additional emissions intensity eligibility thresholds or sliding scales be introduced

- 3. This section considers including additional thresholds beyond the existing two. Using sliding scales for eligibility would be a subset of this, effectively providing infinite thresholds.
- This section does not consider developing New Zealand-specific thresholds. This is 4. considered as part of IA eligibility decision 1 – option 4: Reassess eligibility decisions using new thresholds that accurately assess emissions leakage risk.
- This decision is not being given full RIA treatment as the marginal costs and benefits of 5. the alternatives to the status quo are negligible.

What options are being considered?

Option One – Status Quo – no additional thresholds

This option retains the approach of two eligibility thresholds – categorising eligible 6. activities as highly or moderately emissions-intensive.

Option Two – Addition of intermediate eligibility thresholds

7. This option is adding a threshold or thresholds and related levels of assistance between the two existing thresholds.

Option Three - Sliding scale, where level of assistance is bespoke for each eligible activity above a fixed threshold

8. This option is setting all levels of assistance between the highly and moderately emissions-intensive thresholds as bespoke, depending on their level of emissions intensity.

How do the options compare to the status quo/counterfactual?

Table 1 – Impact analysis of options for additional thresholds

| | Option One – Status quo | Option Two – Additional intermediate thresholds | Option Three – sliding scale | | |
|------------------------------------|----------------------------|--|---------------------------------|--|--|
| Primary criteria | | | | | |
| Supports the purpose of the NZ ETS | 0 | 0 | 0 | | |
| Addresses over-allocation | 0 | 0 | 0 | | |

| Addresses the risk of emissions leakage | 0 | 0 | 0 |
|---|---|---|-----|
| Secondary criteria | a | | |
| Regulatory certainty and predictability | 0 | - | - |
| Minimise compliance costs, administrative burden, and complexity | 0 | - | SED |
| | | | |
| Overall assessment ³⁶ | 0 | | - |

Analysis

- 9. Compared to the status quo, options two and three would be no better or worse for supporting the purpose of the NZ ETS, addressing over-allocation or addressing the risk of emissions leakage.
- 10. Option two would offer slightly better outcomes in terms of regulatory predictability and certainty but would add administrative complexity and significant work would be required to determine appropriate additional thresholds. Option three would offer similar regulatory certainty and predictability and would introduce more complexity to the IA system.
- 11. Additional thresholds (option two) would help to mitigate the risk that industries very close to thresholds are under-assisted relative to their actual emissions leakage risk. Additional thresholds could more effectively target assistance levels commensurate with an activity's exposure to an emissions price. However, this is not the original intent of eligibility thresholds.
- 12. The intent of these eligibility thresholds is to broadly categorise activities in terms of their emissions leakage risk. Submissions in support of additional thresholds fell into two categories, those that supported additional thresholds:
 - a. if it resulted in a reduction of allocation, without explanation for how this might occur; and
 - b. to mitigate the impact of eligibility re-testing resulting in activities falling below a threshold they currently sit above.
- The former is akin to development of thresholds calculated anew for eligibility to more accurately assess emissions leakage, and is discounted as this is not occurring as part of the reassessment of eligibility. The second concern is only relevant if eligibility is retested. In this case, the impact is lessened by recalibration of thresholds prior to

 $^{^{36}}$ Primary criteria are weighted more strongly than secondary criteria in arriving at an overall assessment

eligibility re-testing, and retention of a delay in implementing any classification downwards.

Recommendation

We recommend retaining the status quo of two thresholds, categorising eligible activities as highly or moderately emissions-intensive.

Industrial allocation eligibility decision 4 – Updates to the trade exposure test

- 15. This section considers whether to change the trade exposure test used in determining eliaibility for IA.
- This decision is not being given full RIA treatment as the marginal costs and benefits of 16. the alternatives to the status quo are considered to be slight.

What options are being considered?

Option One – Status quo, retain the existing trade exposure test

- The existing trade exposure test considers activities to be trade exposed unless:
 - a. there is no international trade of the output product across oceans; or
 - b. it is not economically viable to import or export this product.

Option Two – Change the trade exposure test to consider additional criteria

18. Additional criterial included in determining whether an activity is considered trade exposed.

Analysis

- The current test is simple, efficient and wide ranging enough to capture most industrial 19. activities in New Zealand.
- 20. This test is an entry test into eligibility for IA. Being trade exposed does not result in eligibility without also passing an emissions-intensity test.
- Submitters suggested a range of additional criteria or tests that could be applied, 21. however changing the test to consider these would likely have little or no impact on current over-allocation. It would also be difficult to implement and costly to administer.

Recommendation

We recommend retaining the trade exposure test in its current form.